TRINSIC SERIES

Vinyl Windows and Patio Doors

Architectural Manual







Instructions on how to use this manual:

This document has been designed for easy navigation and to quickly click to the section you need. Here's some important tips on using this document:

- Any item printed in red, will click through to the corresponding item.
- Click to any item in the Table of Contents on page 3. Click on the Milgard logo at the top of any page to return to the Table of Contents - FULL MANUAL ONLY.
- From each section's Quick Links page, click to any Drawing listed.
- From any Drawing page, click the "Go Back to Quick Links" box on the bottom right of the page to return to the list of drawings.
- Click on the links on the bottom of the page to go to Revit, SketchUp. PDF and .DWG files.
 Please note that you must have internet access for these links and you will be re-directed to the Milgard site.
- This document can also be navigated from Adobe Acrobat Bookmarks.

Revit, SketchUp, .PDF and .DWG files can be accessed at milgard.com or clicking here:

Technical Resources



Contents

COMPONENTS		_ 4
Frame		
Nail-On Fin		
Weep System		
Glazing Material	4	
Vent Panel	4	
Weatherstripping	5	
Door Roller Assembly	5	
Locking Assembly	5	
Screen	5	
Energy Packages	5	
OPTIONS		_ 5
Grids	5	
Glass		
Window and Door Hardware		_ 6
Premium Exterior Vinyl Finishes		_ 7
Full Lifetime Warranty		_ 8
Awning Window		_ 9
Configurations	10	
Minimum/Maximum Sizes	10	
Available Frame Styles	10	
Drawings - Quick Links	11	
Casement Window		31
Configurations	32	
Minimum/Maximum Sizes	32	
Available Frame Styles	32	
Drawings - Quick Links	33	

Horizontal Sliding & Double Horizontal	
Sliding Window	51
Configurations	52
Minimum/Maximum Sizes	
Available Frame Styles	52
Drawings - Quick Links	53
Picture and Radius Window	78
Configurations	79
Minimum/Maximum Sizes	79
Available Frame Styles	
Drawings - Quick Links	80
Single Hung Window	103
Configurations	
Minimum/Maximum Sizes	104
Available Frame Styles	104
Drawings - Quick Links	105
Sliding Patio Door	130
Configurations	131
Minimum/Maximum Sizes	
Available Frame Styles	131
Drawings - Quick Links	132



About Trinsic[™] Series

The Trinsic series vinyl window has the energy efficiency and low maintenance of vinyl with sleek, contemporary design and even sightlines.

The result is a window with maximum glass area. Available in white, tan, and clay (select regions), as well as premium painted exteriors. The windows will maintain their color and shape and can be constructed to your exact size specifications, subject to review.

COMPONENTS

Frame

Frame components are made from high performance polyvinyl chloride, available in White or Tan, with Clay available in select regions or premium painted upgrade window frames. Trinsic Series is designed to offer a sleek appearance, ideal for contemporary homes or whenever maximum glazing area and even sight lines are desired. Mitered corners are precision welded resulting in an air and water tight seal.

Standard window frame depth is 2-7/8", ideal for both new construction and use as a replacement window.

Nail-On Fin

A 1-1/16" pre-punched nail flange extends around the perimeter frame, securing the window in rough openings and acting as a part of the flashing system. The nailing fin may be removed as needed for block frame applications. Fin setbacks are available in 1-3/8" from outside of frame; also in 1" for our SW locations using 3 coat stucco applications (not available at all locations).

Weep System

Hollow sill construction and offset weep holes that release any accumulated moisture from track and help prevent blow back, or water seeping to the interior caused by a combination of wind and rain.

Glazing Material

AAMA approved glazing tape adheres glass to the fixed panel frame which seals and cushions the glass. Rigid vinyl setting blocks are used to support the unit above the sill, preventing glass slippage. Extruded vinyl glazing (snap-in) bead is applied around the exterior edge.

Glass insulating dual glazed panes are butyl sealed for energy efficiency. Specialty glass options are available upon request.

Vent Panel

The vent panel has an "L" shaped lip that fully interlocks with the meeting rail, adding security and preventing air and water penetration. Its roller assembly rides on a monorail track for easy operation and durability. This raised track in the frame sill helps keep the vent panel free from interference by foreign particles that may collect in the sill.

© Milgard Manufacturing, Inc.

Series Information — 4



Weatherstripping

Silicone-treated water-repellent polypropylene fin seal weatherstripping provides a durable, weather tight seal. This weatherstripping is installed in an integral, continuous keyway around three sides of the vent panel and interlock.

Door Roller Assembly

Self-lubricating, wear resistant, dual nylon rollers provide flexible, free-wheeling, smooth and silent operation. The adjustable rollers are engineered for reduction of friction and elimination of torque on the vent frame.

Locking Assembly

A SmartTouch® window lock mechanism provides security and a tighter seal. The lock engages when the window is closed.

Screen

Screen frames are cambered aluminum, reinforced with rigid plastic corner clips. Screens come standard with matching exterior frame color.

The fiberglass charcoal screen mesh is strong, durable and easy to replace. Two plastic pulls located on the screen allow you to install from inside or outside of house.

Energy Packages

Milgard adheres to ENERGY STAR® v6 requirements to meet or exceed U-Factor and Solar Heat Gain Coefficient (SHGC) criteria for all ENERGY STAR® zones.

Milgard also offers high energy performance options for the ultimate in energy efficiency. Energy efficient windows could include one or more of the

following features based on your climate.

- SunCoat® or SunCoatMAX®
- EdgeGardMAX[®]
- · Argon or Krypton
- 4th Surface

For more details on Milgard Energy Efficient packages, visit www.milgard.com/learn/energy-efficiency/energy-efficient-components

To check the energy performance of all Milgard windows and doors, use our Energy Calculator at:

milgard.com/energy-calculator

OPTIONS

Grids

Available in:

- 5/8" flat*
- 1-1/16" sculptured*
- 7/8" Simulated Divided Lite

Glass

Refer to glass section. Many more options are available. Please check with your Milgard Representative.

Caution: The use of petroleum based fuels or solvents as release agents in stucco wall installations or glass cleaning will chemically attack materials used in seals and other components, and voids the Milgard Warranty. The use of wax based release agents is recommended.

Expanding foam for insulation purposes should not be used.

^{*}Premium vinyl exterior colors include coordinating color grids.



Window and Door Hardware



Single Hung and Horizontal Slider

SmartTouch® Lock – Closes and locks window securely in one action.



Casement and Awning

Folding Nesting Handle with Sash Lock

Door Handles



Contemporary (standard)



Premium (upgrade)



Exterior

© Milgard Manufacturing, Inc.

Series Information — 6



Premium Exterior Vinyl Finishes

Standard - Matching interior



Premium - White interior only



© Milgard Manufacturing, Inc.

Series Information — 7



Full Lifetime Warranty

At Milgard, we build our windows and doors to last. With the dedication to quality that we put into building the best windows in the business, it wouldn't make sense to back them with anything but the best warranty in the business. That's why we back every properly installed window and door for as long as the homeowner owns their home–including parts and labor.

It's why you can be sure you won't find any windows better than Milgard.





Why Milgard?

Quality

Milgard offers award-winning windows and patio doors built for long-lasting comfort. For over 50 years, industry experts have consistently recognized Milgard as a trusted brand. By producing our vinyl and fiberglass frame materials in-house, we can more closely monitor for quality control. Milgard windows and patio doors stand up, while standing out.

Experience

Since 1962, Milgard Windows & Doors has designed and assembled superior, top quality windows and patio doors, backed with a Full Lifetime Warranty. Milgard engineers are known for their industry-leading designs using patented technologies. Whatever your project calls for, Milgard has the right product that can beautifully reflect your vision. From new construction to home remodeling, all Milgard windows and doors are custom made to your exact specifications.

Service

We serve the Western U.S. and Canada with a dozen full-service facilities and customer care centers. Our belief is that by being close to our customers, we can provide them better service.

© Milgard Manufacturing, Inc. Series Information — 8







The Trinsic[™] Series vinyl (PVC) Awning window blends the energy efficiency and low maintenance of vinyl with clean lines and even sightlines.

The result is a window with maximum glass area. Available in white, tan, and clay (select regions), as well as premium painted exteriors. The windows will maintain their color and shape and can be constructed to your exact size specifications.

Please also see:

Components

Options

Hardware

Premium Exterior Vinyl Finishes

Full Lifetime Warranty

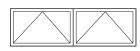
 $^{\circ}$ Milgard Manufacturing, Inc. Awning Window — 9



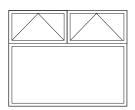
Configurations



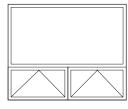
Full Awning




Double Awning



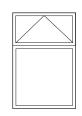
Double top Awning



Double bottom Awning



Bottom Awning



Top Awning

Minimum/Maximum Sizes

Awning

Min 1616

Max 4030

Full Awning Stacked

Min 1626

Max 6°3°

Available Frame Styles

1-3/8" Fin Setback 1" Fin Setback with J-channel 1" Fin Setback with Stucco Key 1-1/2" Contour Z-bar Block Frame (no fin)

NOTE: For engineering approval contact your Milgard representative for any configuration over 40 square feet. Each Milgard Manufacturing plant reserves the right to alter or change sizes and configurations according to location capabilities. Ask your Milgard rep about specialty applications. Windows over 40 square feet shipped open for field glazing. Varies by location.

Not all frame styles available at all Milgard locations. Contact your Milgard Representative for more information.



Drawings - Quick Links

Awning Window

- 12—Full Awning 1-3/8" Fin Setback
- 13—Bottom Awning 1-3/8" Fin Setback
- 14—Double Awning 1-3/8" Fin Setback
- 15—Full Awning above Full Awning 1-3/8" Fin Setback
- 16—Full Awning 1-3/8" Fin Setback with Stucco Key
- 17—Bottom Awning 1-3/8" Fin Setback with stucco key
- 18—Double Awning 1-3/8" Fin Setback with stucco key
- 19—Full Awning 1" Fin Setback with stucco key
- 20—Bottom Awning 1" Fin Setback with stucco key

- 21—Double Awning 1" Fin Setback with stucco key
- 22—Full Awning 1" Fin Setback with 3/4" J-channel
- 23—Bottom Awning 1" Fin Setback with 3/4"

 J-channel
- 24—Double Awning 1" Fin Setback with 3/4"
 J-channel
- 25—Full Awning 1-1/2" Contour Z-bar frame
- 26—Bottom Awning 1-1/2" Contour Z-bar frame
- 27—Double Awning 1-1/2" Contour Z-bar frame
- 28—Full Awning Block Frame
- 29—Bottom Awning Block Frame
- 30—Double Awning Block Frame



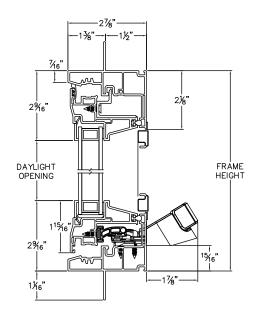
Full Awning - 1-3/8" Fin Setback

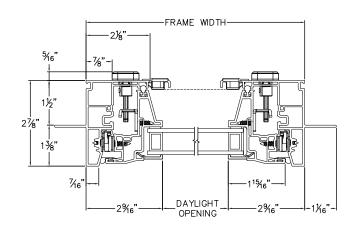
CAD File Scale	View	File Name	Units	Revision
NTS	Horizontal & Vertical	Trinsic_2410_FA_1.375in	Inch	8/2018

More Technical Documents can be found at milgard.com/professionals

Due to continual research and development, details may be changed at any time. ©2018 Milgard Mfg.

AWNING SERIES 2410





HEAD & SILL JAMBS



Bottom Awning - 1-3/8" Fin Setback

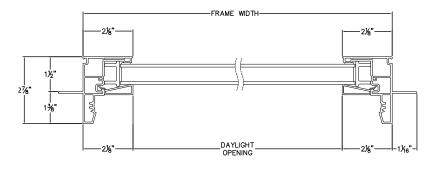
CAD File Scale	View	File Name	Units	Revision
NTS	Horizontal & Vertical	Trinsic_2410_BA_1.375in	Inch	8/2018

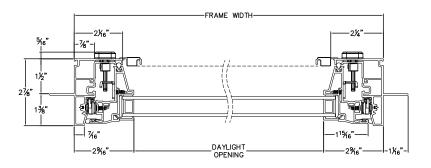
More Technical Documents can be found at milgard.com/professionals

Due to continual research and development, details may be changed at any time. ©2018 Milgard Mfg.

2½" 2½" DAYLIGHT OPENING FRAME HEIGHT DAYLIGHT OPENING 115½6" 2½6" 1½6" 1½6" 2½6"

BOTTOM AWNING SERIES 2410





HEAD & SILL JAMBS



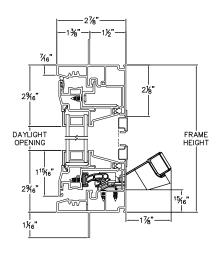
Double Awning - 1-3/8" Fin Setback

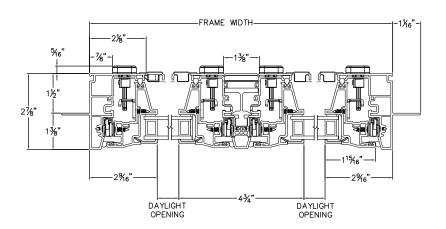
CAD File Scale	View	File Name	Units	Revision
NTS	Horizontal & Vertical	Trinsic_2410_DA_1.375in	Inch	8/2018

More Technical Documents can be found at milgard.com/professionals

Due to continual research and development, details may be changed at any time. ©2018 Milgard Mfg.

DOUBLE AWNING SERIES 2410

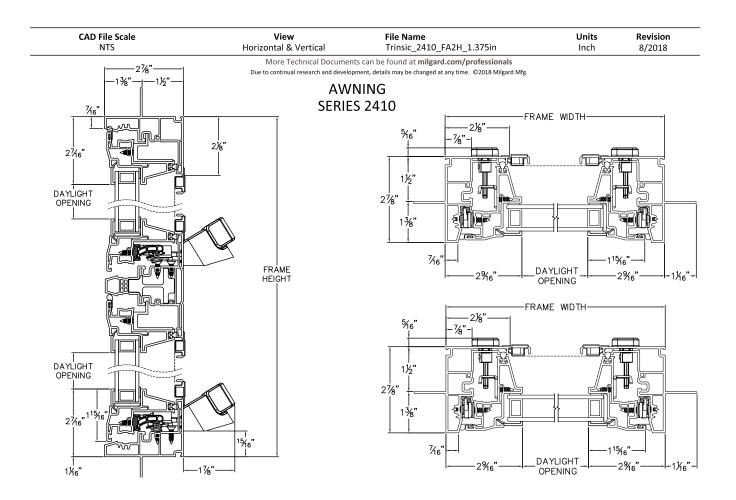




HEAD & SILL JAMBS



Full Awning above Full Awning - 1-3/8" Fin Setback





Full Awning - 1-3/8" Fin Setback with stucco Key

CAD File Scale	View	File Name	Units	Revision
NTS	Horizontal & Vertical	Trinsic_2411_BA_1.375in_stucco	Inch	8/2018

BOTTOM AWNING SERIES 2411

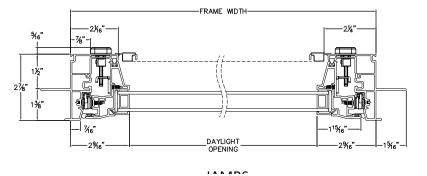
More Technical Documents can be found at milgard.com/professionals

Due to continual research and development, details may be changed at any time. ©2018 Milgard Mfg.

2%" 2%" 2%" DAYLIGHT OPENING FRAME HEIGHT OPENING 11%6" 11%6" 11%6" 11%6"

FRAME WIDTH 21/6" 11/2" 11/6"

DAYLIGHT OPENING





Bottom Awning - 1-3/8" Fin Setback with stucco key



More Technical Documents can be found at milgard.com/professionals us to continual research and development, details may be changed at any time. © 2018 Milgard Mf

BOTTOM AWNING SERIES 2411 FRAME WIDTH DAYLIGHT OPENING DAYLIGHT OPENING



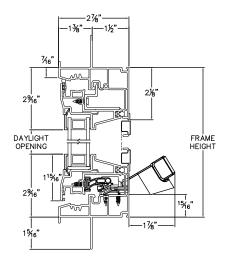
Double Awning - 1-3/8" Fin Setback with stucco key

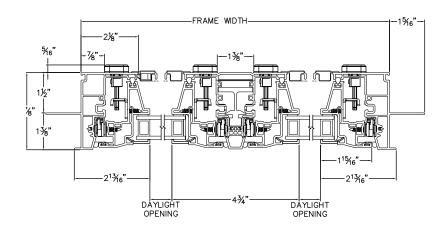
CAD File Scale	View	File Name	Units	Revision
NTS	Horizontal & Vertical	Trinsic_2411_DA_1.375in_stucco	Inch	8/2018

More Technical Documents can be found at milgard.com/professionals

Due to continual research and development, details may be changed at any time. ©2018 Milgard Mfg.

DOUBLE AWNING SERIES 2411





HFAD & SILI JAMBS



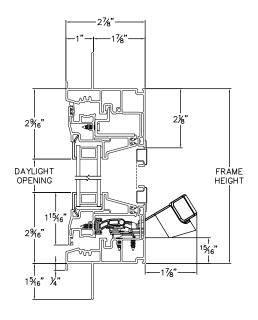
Full Awning - 1" Fin Setback with stucco key

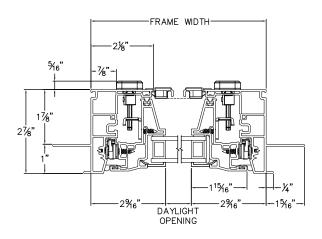
				4
CAD File Scale	View	File Name	Units	Revision
NTS	Horizontal & Vertical	Trinsic_2430_FA_1in_stucco	Inch	8/2018

More Technical Documents can be found at milgard.com/professionals

Due to continual research and development, details may be changed at any time. ©2018 Milgard Mfg.

AWNING SERIES 2430





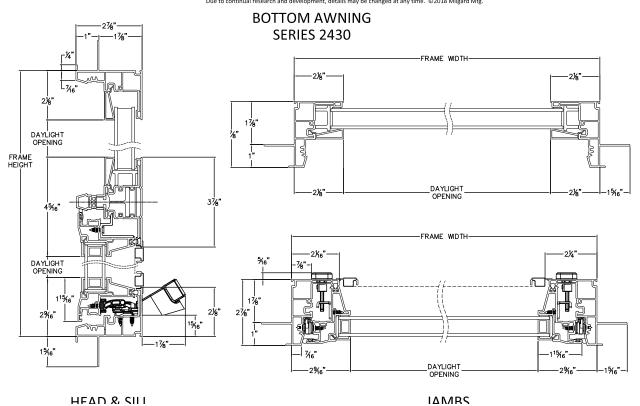


Bottom Awning - 1" Fin Setback with stucco key

CAD File Scale	View	File Name Trinsic_2430_BA_1in_stucco	Units	Revision
NTS	Horizontal & Vertical		Inch	8/2018

More Technical Documents can be found at milgard.com/professionals

Due to continual research and development, details may be changed at any time. ©2018 Milgard Mfg.





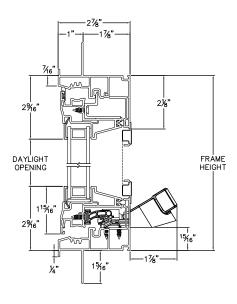
Double Awning - 1" Fin Setback with stucco key

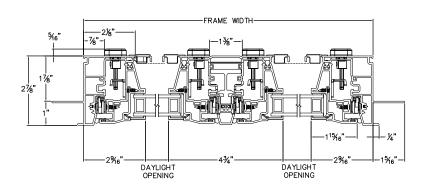
CAD File Scale	View	File Name	Units	Revision
NTS	Horizontal & Vertical	Trinsic_2430_DA_1in_stucco.dwg	Inch	8/2018

More Technical Documents can be found at milgard.com/professionals

Due to continual research and development, details may be changed at any time. ©2018 Milgard Mfg.

DOUBLE AWNING SERIES 2430





HEAD & SILL JAMBS



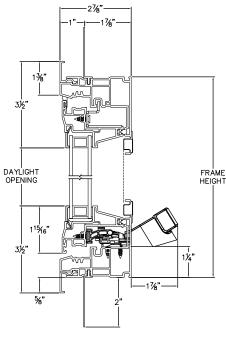
Full Awning - 1" Fin Setback with 3/4" J-channel

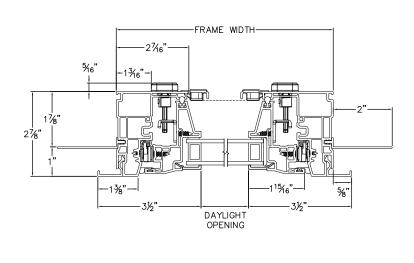
CAD File Scale	View	File Name	Units	Revision
NTS	Horizontal & Vertical	Trinsic_2430J_FA_1in_j-channel	Inch	8/2018

More Technical Documents can be found at milgard.com/professionals

Due to continual research and development, details may be changed at any time. ©2018 Milgard Mfg

AWNING SERIES 2430J

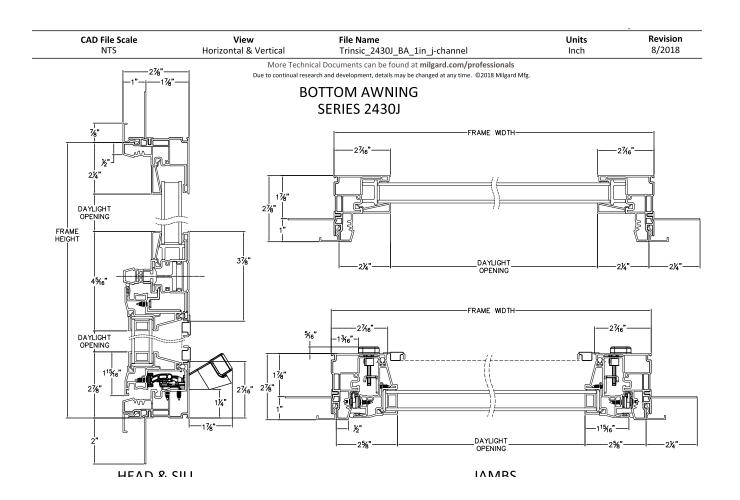




HFAD & SILL JAMBS



Bottom Awning - 1" Fin Setback with 3/4" J-channel





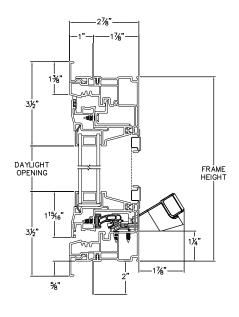
Double Awning - 1" Fin Setback with 3/4" J-channel

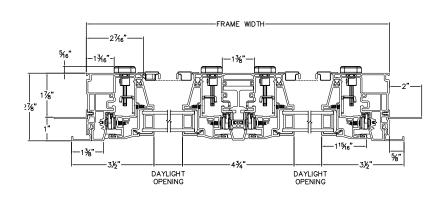
CAD File Scale	View	File Name	Units	Revision
NTS	Horizontal & Vertical	Trinsic_2430J_DA_1in_j-channel	Inch	8/2018

More Technical Documents can be found at milgard.com/professionals

Due to continual research and development, details may be changed at any time. ©2018 Milgard Mfg.

DOUBLE AWNING SERIES 2430J





HEAD & SILL JAMBS



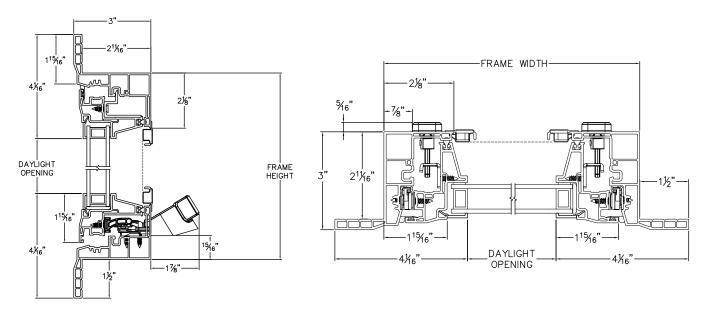
Full Awning - 1-1/2" Contour Z-bar frame

CAD File Scale	View	File Name	Units	Revision
NTS	Horizontal & Vertical	Trinsic_2470_FA_1.5in_z-bar	Inch	8/2018

More Technical Documents can be found at milgard.com/professionals

Due to continual research and development, details may be changed at any time. ©2018 Milgard Mfg.

AWNING SERIES 2470



HEAD & SILL JAMBS



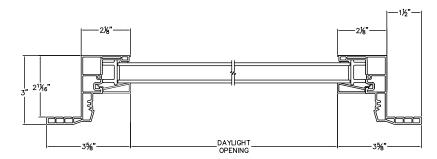
Bottom Awning - 1-1/2" Contour Z-bar frame

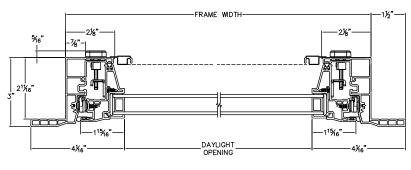
CAD File Scale View File Name NTS Horizontal & Vertical Trinsic_2470_BA_1.5in_z-bar	Units Inch	Revision 8/2018
--	----------------------	--------------------

BOTTOM AWNING SERIES 2470

More Technical Documents can be found at milgard.com/professionals ue to continual research and development, details may be changed at any time. © 2018 Milgard Mfg

DAYLIGHT OPENING DAYLIGHT OPENING DAYLIGHT OPENING 113/6" 113/6" 113/6" 113/6" 113/6" 113/6" 113/6" 113/6" 113/6" 113/6" 113/6" 113/6" 113/6"





IVVVDC



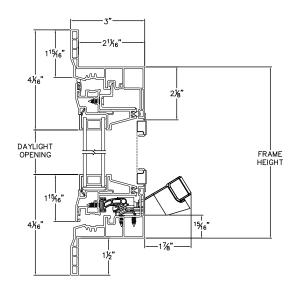
Double Awning - 1-1/2" Contour Z-bar frame

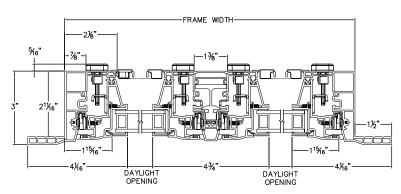
CAD File Scale	View	File Name	Units	Revision
NTS	Horizontal & Vertical	Trinsic_2470_DA_1.5in_z-bar	Inch	8/2018

More Technical Documents can be found at milgard.com/professionals

Due to continual research and development, details may be changed at any time. ©2018 Milgard Mfg.

DOUBLE AWNING SERIES 2470





HEAD & SILL JAMBS



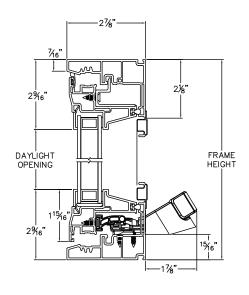
Full Awning - Block Frame

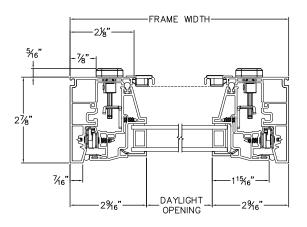
CAD File Scale	View	File Name	Units	Revision
NTS	Horizontal & Vertical	Trinsic_2410_FA_block	Inch	8/2018

More Technical Documents can be found at milgard.com/professionals

Due to continual research and development, details may be changed at any time. ©2018 Milgard Mfg.

AWNING SERIES 2410





HEAD & SILL IAMRS

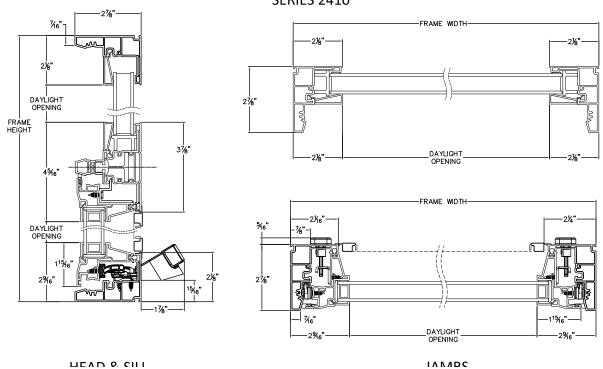


Bottom Awning - Block Frame

				V
CAD File Scale	View	File Name	Units	Revision
NTS	Horizontal & Vertical	Trinsic_2410_BA_block	Inch	8/2018

More Technical Documents can be found at milgard.com/professionals ue to continual research and development, details may be changed at any time. © 2018 Milgard Mfg

BOTTOM AWNING SERIES 2410





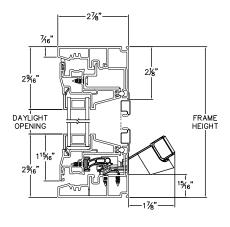
Double Awning - Block Frame

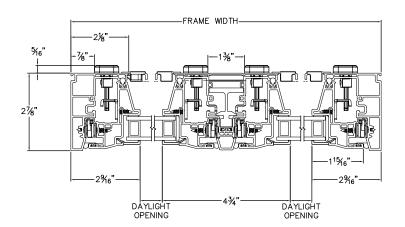
CAD File Scale	View	File Name	Units	Revision
NTS	Horizontal & Vertical	Trinsic_2410_DA_block	Inch	8/2018

More Technical Documents can be found at milgard.com/professionals

Due to continual research and development, details may be changed at any time. ©2018 Milgard Mfg.

DOUBLE AWNING SERIES 2410





HEAD & SILL IAMBS





The Trinsic[™] Series vinyl (PVC) Casement window blends the energy efficiency and low maintenance of vinyl with clean lines and even sightlines.

The result is a window with maximum glass area. Available in white, tan, and clay (select regions), as well as premium painted exteriors. The windows will maintain their color and shape and can be constructed to your exact size specifications.

Please also see:


Components

Options

Hardware

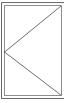
Premium Exterior Vinyl Finishes

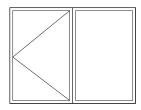
Full Lifetime Warranty





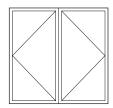
Configurations



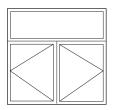


Full Casement

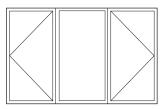
Single Casement



Double Casement



Double bottom Casement



Double Casement/Picture

Minimum/Maximum Sizes

Full Casement

Min 1616 Max 3050

Single Casement

Min 2³1⁶ Max 6⁰6⁰

Double Casement Picture

Min 3816 Max 12050

Available Frame Styles

1-3/8" Fin Setback 1" Fin Setback with J-channel 1" Fin Setback with Stucco Key 1-1/2" Contour Z-bar Block Frame (no fin)

NOTE: For engineering approval contact your Milgard representative for any configuration over 40 square feet. Each Milgard Manufacturing plant reserves the right to alter or change sizes and configurations according to location capabilities. Ask your Milgard rep about specialty applications. Windows over 40 square feet shipped open for field glazing. Varies by location.

Not all frame styles available at all Milgard locations. Contact your Milgard Representative for more information.



Drawings - Quick Links

Casement Window

- 34—Single Casement 1-3/8" Fin Setback
- 35—Full Casement 1-3/8" Fin Setback
- 36—Double Casement 1-3/8" Fin Setback
- 37—Double Bottom Casement 1-3/8" Fin Setback
- 38—Double Casement with Picture 1-3/8" Fin Setback
- 39—Single Casement 1" Fin Setback with stucco key
- 40—Full Casement 1" Fin Setback with stucco key
- 41—Double Casement 1" Fin Setback with stucco key

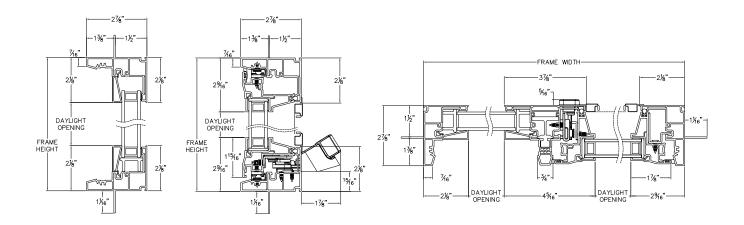
- 42—Single Casement 1" Fin Setback, 3/4" Flat J-channel
- 43—Full Casement 1" Fin Setback, 3/4" Flat J-channel
- 44—Double Casement 1" Fin Setback, 3/4" Flat J-channel
- 45—Single Casement 1-1/2" Contour Z-bar
- 46—Full Casement 1-1/2" Contour Z-bar
- 47—Double Casement 1-1/2" Contour Z-bar
- 48—Single Casement Block Frame
- 49—Full Casement Block Frame
- 50—Double Casement Block Frame



Single Casement - 1-3/8" Fin Setback

				0
CAD File Scale NTS	View Horizontal & Vertical	File Name Trinsic_2510_SC_1.375in	Units Inch	Revision 8/2018
More Technical Documents can be found at milgard.com/professionals				

CASEMENT SERIES 2510



JAMBS HEAD & SILL



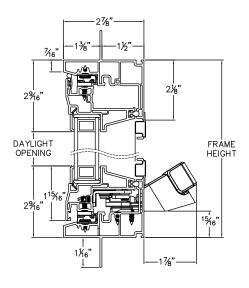
Full Casement - 1-3/8" Fin Setback

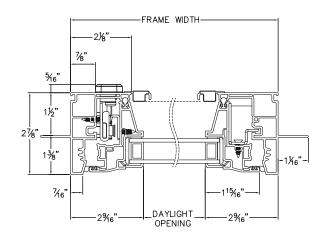
CAD File Scale	View	File Name	Units	Revision
NTS	Horizontal & Vertical	Trinsic_2510_FC_1.375in	Inch	8/2018

More Technical Documents can be found at milgard.com/professionals

Due to continual research and development, details may be changed at any time. ©2018 Milgard Mfg.

CASEMENT SERIES 2510





HEAD & SILL JAMBS

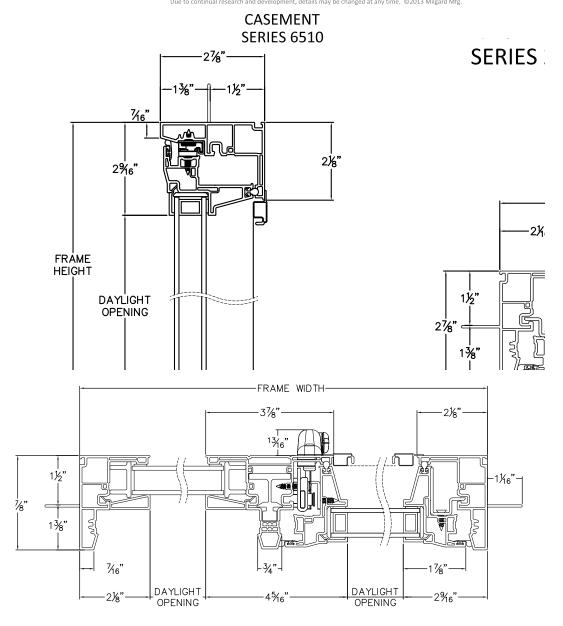


Double Casement - 1-3/8" Fin Setback

CAD File Scale	View	File Name	Units
NTS	Horizontal & Vertical	StyleLine_6510_SC_1.375in	Inch

More Technical Documents can be found at milgard.com/professionals

Due to continual research and development, details may be changed at any time. ©2013 Milgard Mfg.

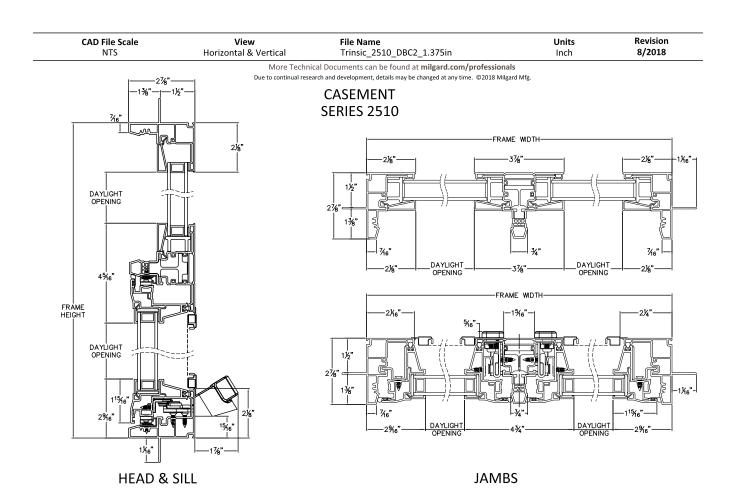


Revit, SketchUp, .PDF and .DWG files can be accessed at milgard.com/professionals/technical-resources

Go back to Quick Links

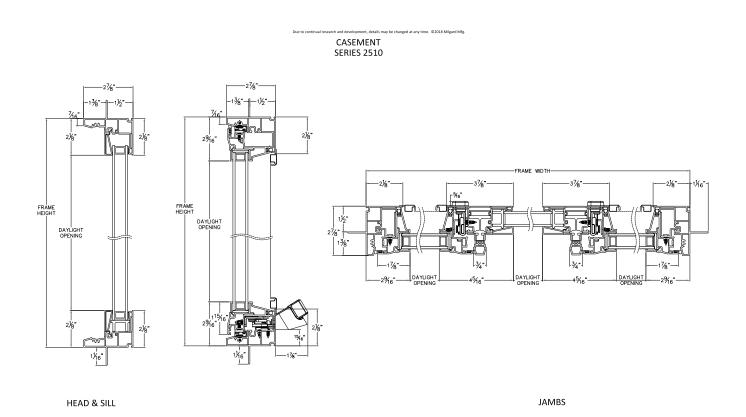


Double Bottom Casement - 1-3/8" Fin Setback





Double Casement with Picture - 1-3/8" Fin Setback



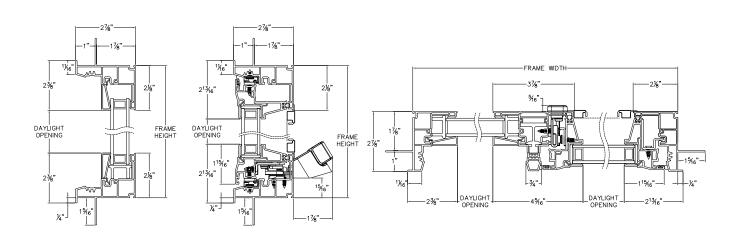


Single Casement - 1" Fin Setback with stucco key

Due to continual research and development, details may be changed at any time. ©2018 Milgard Mig.

CASEMENT

SERIES 2530



HEAD & SILL JAMBS



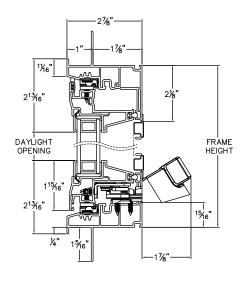
Full Casement - 1" Fin Setback with stucco key

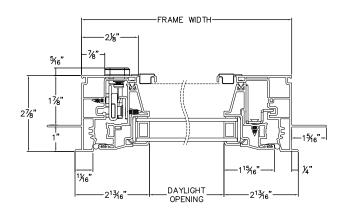
CAD File Scale	View	File Name	Units	Revision
NTS	Horizontal & Vertical	Trinsic_2530_FC_1in_stucco.dwg	Inch	8/2018

More Technical Documents can be found at milgard.com/professionals

Due to continual research and development, details may be changed at any time. ©2018 Milgard Míg.

CASEMENT SERIES 2530





HEAD & SILL JAMBS



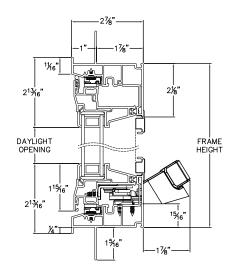
Double Casement - 1" Fin Setback with stucco key

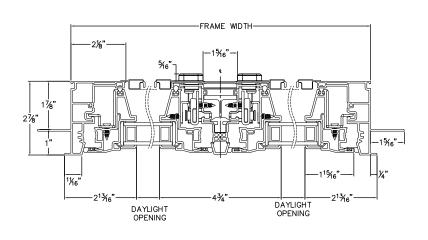
CAD File Scale	View	File Name	Units	Revision
NTS	Horizontal & Vertical	Trinsic_2530_DC_1in_stucco	Inch	8/2018

More Technical Documents can be found at milgard.com/professionals

Due to continual research and development, details may be changed at any time. ©2018 Milgard Mfg.

DOUBLE CASEMENT SERIES 2530

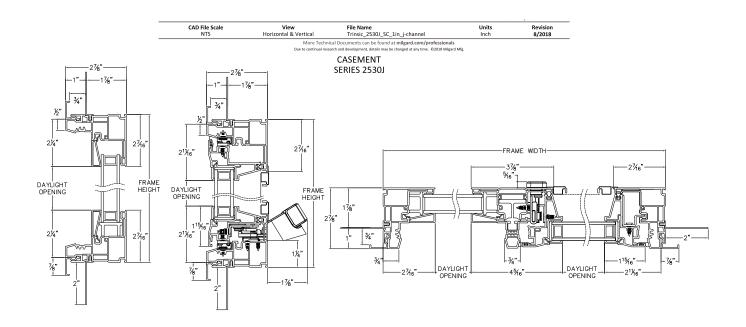




HEAD & SILL JAMBS



Single Casement - 1" Fin Setback, 3/4" Flat J-channel



HEAD & SILL JAMBS



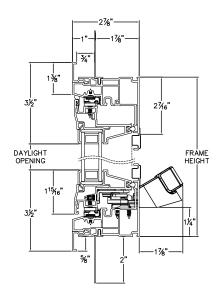
Full Casement - 1" Fin Setback, 3/4" Flat J-channel

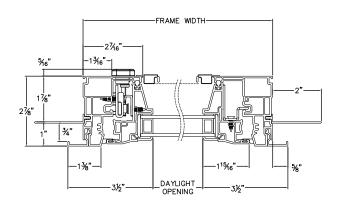
CAD File Scale	View	File Name	Units	Revision
NTS	Horizontal & Vertical	Trinsic_2530J_FC_1in_j-channel	Inch	8/2018

More Technical Documents can be found at milgard.com/professionals

Due to continual research and development, details may be changed at any time. ©2018 Milgard Mfg.

CASEMENT SERIES 2530J





HEAD & SILL JAMBS



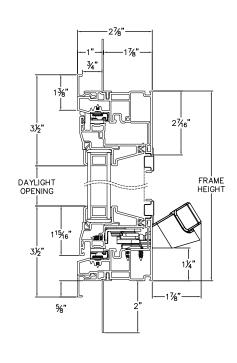
Double Casement - 1" Fin Setback, 3/4" Flat J-channel

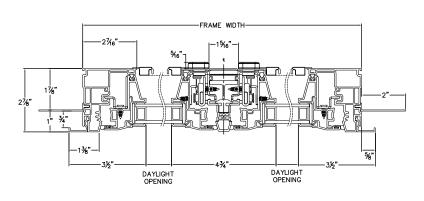
CAD File Scale	View	File Name	Units	Revision
NTS	Horizontal & Vertical	Trinsic_2530J_DC_1in_j-channel	Inch	8/2018

More Technical Documents can be found at milgard.com/professionals

Due to continual research and development, details may be changed at any time. ©2018 Milgard Mfg.

DOUBLE CASEMENT SERIES 2530J





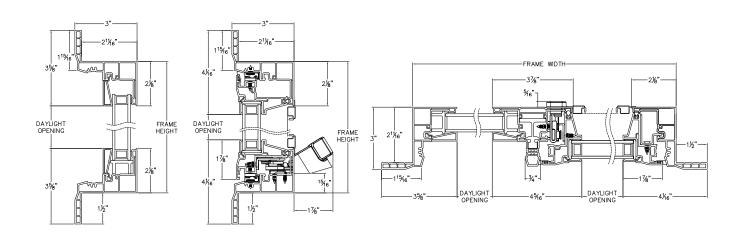
HEAD & SILL JAMBS



Single Casement - 1-1/2" Contour Z-bar



CASEMENT SERIES 2570



HEAD & SILL JAMBS



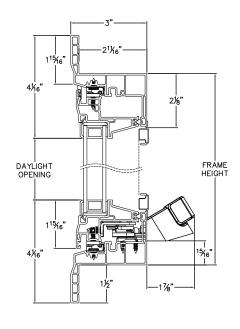
Full Casement - 1-1/2" Contour Z-bar

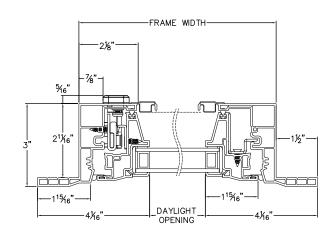
CAD File Scale	View	File Name	Units	Revision
NTS	Horizontal & Vertical	Trinsic_2570_FC_1.5in_z-bar	Inch	8/2018

More Technical Documents can be found at milgard.com/professionals

Due to continual research and development, details may be changed at any time. ©2018 Milgard Mfg.

CASEMENT SERIES 2570





HEAD & SILL JAMBS



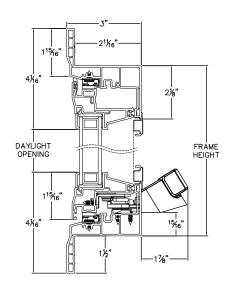
Double Casement - 1-1/2" Contour Z-bar

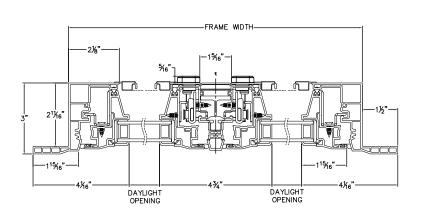
CAD File Scale	View	File Name	Units	Revision
NTS	Horizontal & Vertical	Trinsic_2570_DC_1.5in_z-bar	Inch	8/2018

More Technical Documents can be found at milgard.com/professionals

Due to continual research and development, details may be changed at any time. ©2018 Milgard Mfg.

DOUBLE CASEMENT SERIES 2570





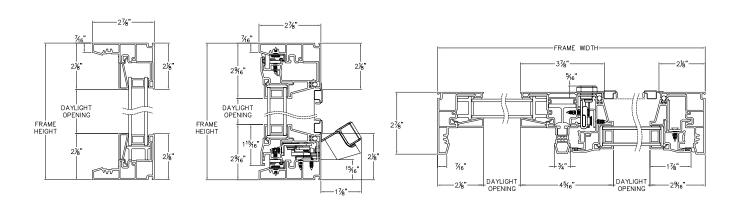
HEAD & SILL JAMBS



Single Casement - Block Frame

CAD File Scale	View	File Name	Units	Revision
NTS	Horizontal & Vertical	Trinsic_2510_SC_block	Inch	8/2018
	More Techni	cal Documents can be found at milgard.com/professi	onals	

CASEMENT SERIES 2510



HEAD & SILL JAMBS



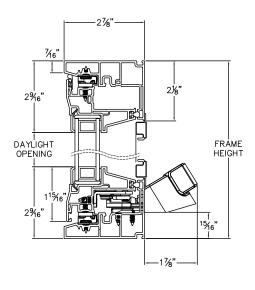
Full Casement - Block Frame

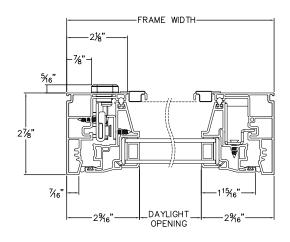
CAD File Scale	View	File Name	Units	Revision
NTS	Horizontal & Vertical	Trinsic_2510_FC_block	Inch	8/2018

More Technical Documents can be found at milgard.com/professionals

Due to continual research and development, details may be changed at any time. ©2018 Milgard Mfg.

CASEMENT SERIES 2510





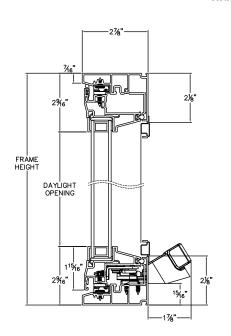
HEAD & SILL JAMBS



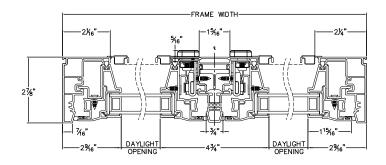
Double Casement - Block Frame

CAD File Scale	View	File Name	Units	Revision
NTS	Horizontal & Vertical	Trinsic_2510_DC_block	Inch	8/2018

More Technical Documents can be found at milgard.com/professionals




CASEMENT SERIES 2510





HEAD & SILL JAMBS



Horizontal Sliding & Double Horizontal Sliding Window









The Trinsic[™] Series vinyl (PVC) Horizontal Sliding window blends the energy efficiency and low maintenance of vinyl with clean lines and even sightlines.

The result is a window with maximum glass area. Available in white, tan, and clay (select regions), as well as premium painted exteriors. The windows will maintain their color and shape and can be constructed to your exact size specifications.

Please also see:

Components

Options

Hardware

Premium Exterior Vinyl Finishes

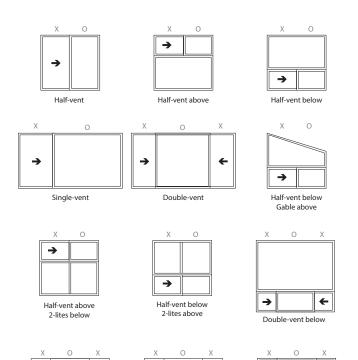
Full Lifetime Warranty



→

3-lites above

Configurations



→

3-lites above

Minimum/Maximum Sizes

Half Vent

Min 2⁰1⁰ Max 6⁰5⁰

Double Vent

- Min 4⁰1⁰ Max 10⁰6⁰

Half Vent above/below

- Min $2^{\circ}2^{\circ}$ Max $6^{\circ}6^{\circ}$

Double Vent above

- Min 4°2° Max 8°6°

Double Vent below

- $Min 4^{\circ}2^{\circ}$ $Max 8^{\circ}6^{\circ}$

Available Frame Styles

1-3/8" Fin Setback

1" Fin Setback with J-channel

1" Fin Setback with Stucco Key

1-1/2" Contour Z-bar

Block Frame (no fin)

NOTE: For engineering approval contact your Milgard representative for any configuration over 40 square feet. Each Milgard Manufacturing plant reserves the right to alter or change sizes and configurations according to location capabilities. Ask your Milgard rep about specialty applications. Windows over 40 square feet shipped open for field glazing. Varies by location.

Not all frame styles available at all Milgard locations. Contact your Milgard Representative for more information.

3-lites below



Drawings - Quick Links

Horizontal Sliding Window

54—1-3/8" Fin Setback

55—1-3/8" Fin Setback - Half Vent Above

56—1-3/8" Fin Setback - Half Vent Below

57—1-3/8" Fin Setback with Stucco Key

58—1-3/8" Fin Setback with Stucco Key - Half Vent Above

59—1-3/8" Fin Setback with Stucco Key - Half Vent Below

60—Block Frame

61—Block Frame - Half Vent Above

62—Block Frame - Half Vent Below

63—1" Fin Setback with Stucco Key

64—1" Fin Setback with Stucco Key - Half Vent Above

65—1" Fin Setback with Stucco Key - Half Vent Below

66—1" Fin Setback with J-channel

67—1" Fin Setback with J-channel - Half Vent Above

68—1" Fin Setback with J-channel - Half Vent Below

69—1-1/2" Contour Z-bar

70—1-1/2" Contour Z-bar - Half Vent Above

71—1-1/2" Contour Z-bar - Half Vent Below

Double Vent Horizontal Sliding Window

72—1-3/8" Fin Setback

73—1-3/8" Fin Setback with Stucco Key

74—Block Frame

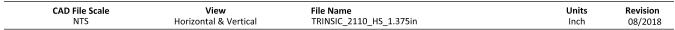
75—1" Fin Setback with Stucco Key

76—1" Fin Setback with J-channel

77—1-1/2" Contour Z-bar



1-3/8" Fin Setback

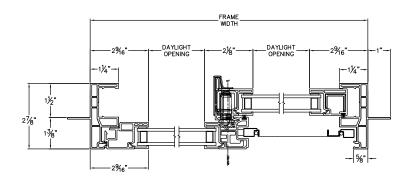


More Technical Documents can be found at milgard.com/professionals

2½" 1½" 1½" DAYLIGHT FRAME OPENING HEIGHT 1½"

HEAD & SILL

HORIZONTAL SLIDER SERIES 2110



JAMBS



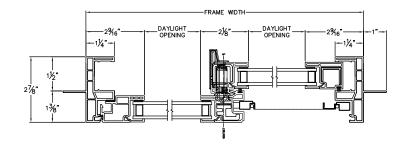
1-3/8" Fin Setback - Half Vent Above

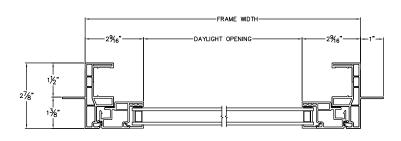
CAD File Scale	View	File Name	Units	Revision
NTS	Horizontal & Vertical	TRINSIC_2110_HVA_1.375in	Inch	08/2018

More Technical Documents can be found at milgard.com/professionals to continual research and development, details may be changed at any time. ©2018 Milgard Mi

FRAME DAYLIGHT OPENING DAYLIGHT OPENING 11/4"

HALF VENT ABOVE SERIES 2110





HEAD & SILL JAMBS



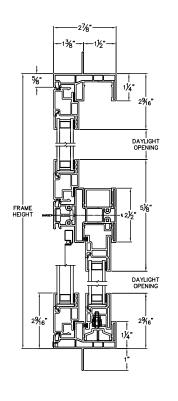
1-3/8" Fin Setback - Half Vent Below

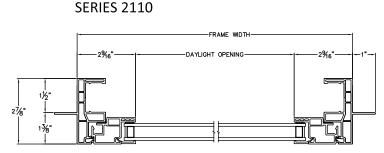
CAD File Scale	View	File Name	Units	Revision
NTS	Horizontal & Vertical	TRINSIC_2110_HVB_1.375in	Inch	08/2018

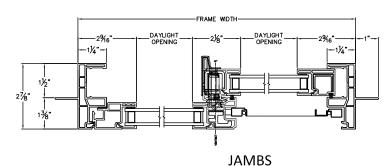
HALF VENT BELOW

More Technical Documents can be found at milgard.com/professionals

Due to continual research and development, details may be changed at any time. ©2018 Milgard Mfg.







HEAD & SILL



1-3/8" Fin Setback with Stucco Key

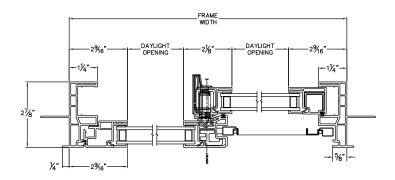
CAD File Scale	View	File Name	Units	Revision
NTS	Horizontal & Vertical	TRINSIC_2111_HS_1.375in_Stucco	Inch	08/2018

More Technical Documents can be found at milgard.com/professionals

Due to continual research and development, details may be changed at any time. ©2018 Milgard Mfg.

DAYLIGHT FRAME OPENING HEIGHT W" HEAD & SILL

HORIZONTAL SLIDER SERIES 2111



JAMBS



1-3/8" Fin Setback with Stucco Key - Half Vent Above

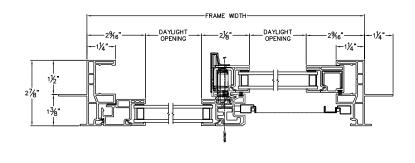
CAD File Scale	View	File Name	Units	Revision
NTS	Horizontal & Vertical	TRINSIC_2111_HVA_1.375in_Stucco	Inch	08/2018

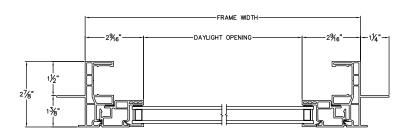
More Technical Documents can be found at milgard.com/professionals

Due to continual research and development, details may be changed at any time. ©2018 Milgard Mfg.

27/6" 11/2" 27/6" 27/6" 27/6" DAYLIGHT OPENING DAYLIGHT OPENING 11/4" 11/4" 11/4"

HALF VENT ABOVE SERIES 2111





HEAD & SILL

JAMBS



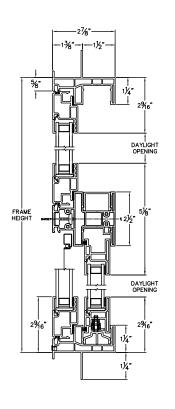
1-3/8" Fin Setback with Stucco Key - Half Vent Below

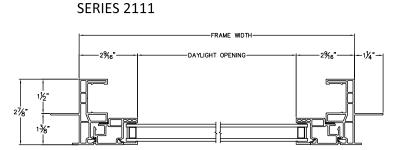
CAD File Scale	View	File Name	Units	Revision
NTS	Horizontal & Vertical	TRINSIC_2111_HVB_1.375in_Stucco	Inch	08/2018

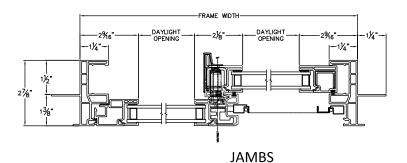
HALF VENT BELOW

More Technical Documents can be found at milgard.com/professionals

Due to continual research and development, details may be changed at any time. ©2018 Milgard Mfg.







HEAD & SILL



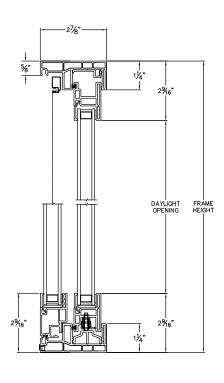
Block Frame

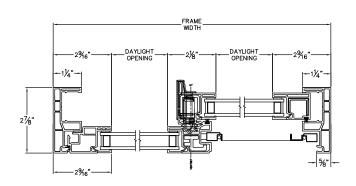
CAD File Scale	View	File Name	Units	Revision
NTS	Horizontal & Vertical	TRINSIC_2110_HS_Block	Inch	08/2018

More Technical Documents can be found at milgard.com/professionals

Due to continual research and development, details may be changed at any time. © 2018 Milgard Mfg

HORIZONTAL SLIDER SERIES 2110





HEAD & SILL JAMBS



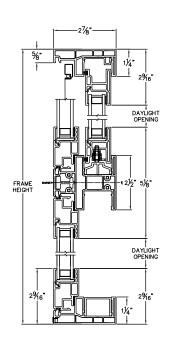
Block Frame - Half Vent Above

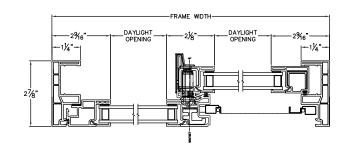
CAD File Scale	View	File Name	Units	Revision
NTS	Horizontal & Vertical	TRINSIC_2110_HVA_Block	Inch	08/2018

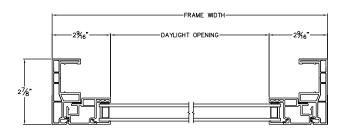
More Technical Documents can be found at milgard.com/professionals

Due to continual research and development, details may be changed at any time. ©2018 Milgard Mfg.

HALF VENT ABOVE SERIES 2110







HEAD & SILL JAMBS



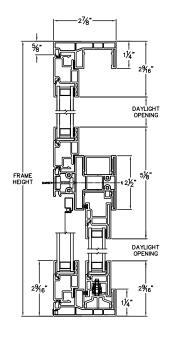
Block Frame - Half Vent Below

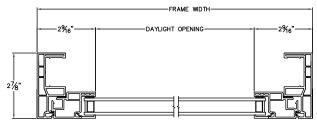
CAD File Scale	View	File Name	Units	Revision
NTS	Horizontal & Vertical	TRINSIC_2110_HVB_Block	Inch	08/2018

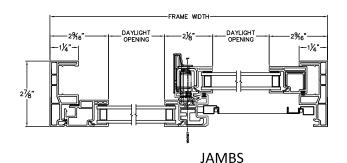
More Technical Documents can be found at milgard.com/professionals

Due to continual research and development, details may be changed at any time. ©2018 Milgard Mfg.

HALF VENT BELOW SERIES 2110







HEAD & SILL



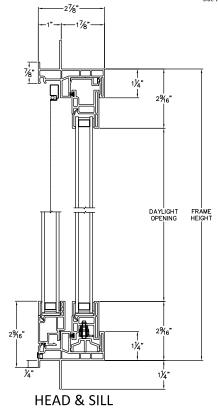
1" Fin Setback with Stucco Key

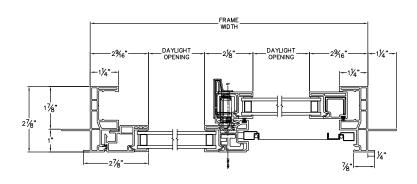
 CAD File Scale
 View
 File Name
 Units
 Revision

 NTS
 Horizontal & Vertical
 TRINSIC_2130_HS_1in_Stucco
 Inch
 08/2018

More Technical Documents can be found at milgard.com/professionals

HORIZONTAL SLIDER SERIES 2130





JAMBS



1" Fin Setback with Stucco Key - Half Vent Above

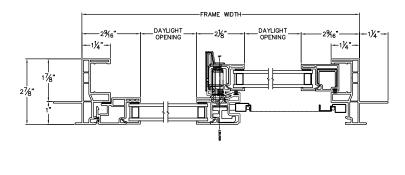
CAD File Scale	View	File Name	Units	Revision
NTS	Horizontal & Vertical	TRINSIC_2130_HVA_1in_Stucco	Inch	08/2018

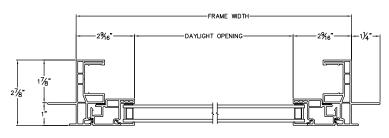
More Technical Documents can be found at milgard.com/professionals

Due to continual research and development, details may be changed at any time. ©2018 Milgard Mfg.

FRAME DAYLIGHT OPENING 2%6" DAYLIGHT OPENING 11/4" 2%6" 2%6"

HALF VENT ABOVE SERIES 2130





HEAD & SILL JAMBS



1" Fin Setback with Stucco Key - Half Vent Below

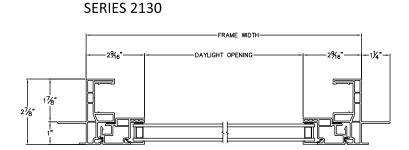
CAD File Scale	View	File Name	Units	Revision
NTS	Horizontal & Vertical	TRINSIC_2130_HVB_1in_Stucco	Inch	08/2018

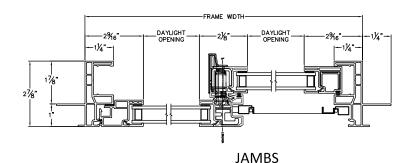
HALF VENT BELOW

More Technical Documents can be found at milgard.com/professionals

Due to continual research and development, details may be changed at any time. ©2018 Milgard Mfg.

7/6" 17/6" 11/4" 29/6" DAYLIGHT OPENING DAYLIGHT OPENING 29/6" 29/6" 11/4"

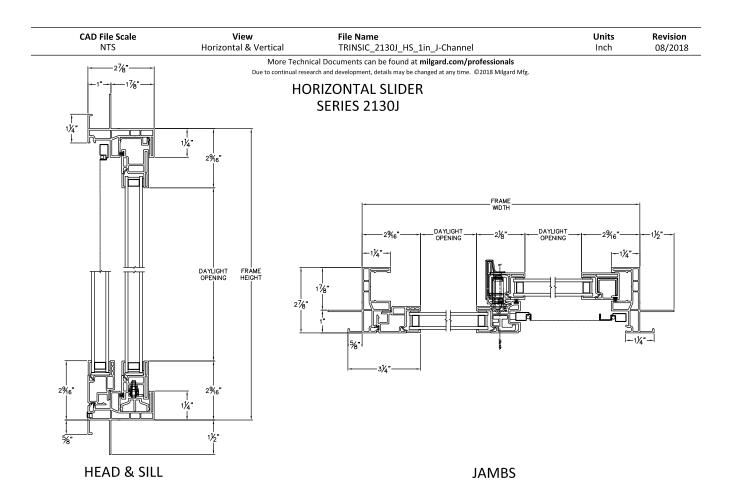




HEAD & SILL



1" Fin Setback with J-channel





1" Fin Setback with J-channel - Half Vent Above

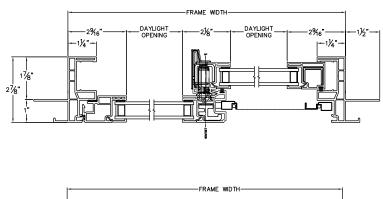
CAD File Scale	View	File Name	Units	Revision
NTS	Horizontal & Vertical	TRINSIC_2130J_HVA_1in_J-Channel	Inch	08/2018

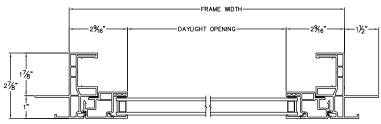
More Technical Documents can be found at milgard.com/professionals

Due to continual research and development, details may be changed at any time. ©2018 Milgard Mfg.

FRAME HEIGHT DAYLIGHT OPENING DAYLIGHT O

HALF VENT ABOVE SERIES 2130J





HEAD & SILL JAMBS

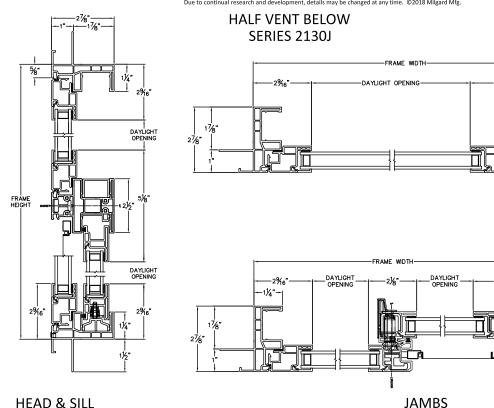


1" Fin Setback with J-channel - Half Vent Below

CAD File Scale	View	File Name	Units	Revision
NTS	Horizontal & Vertical	TRINSIC_2130J_HVB_1in_J-Channel	Inch	08/2018

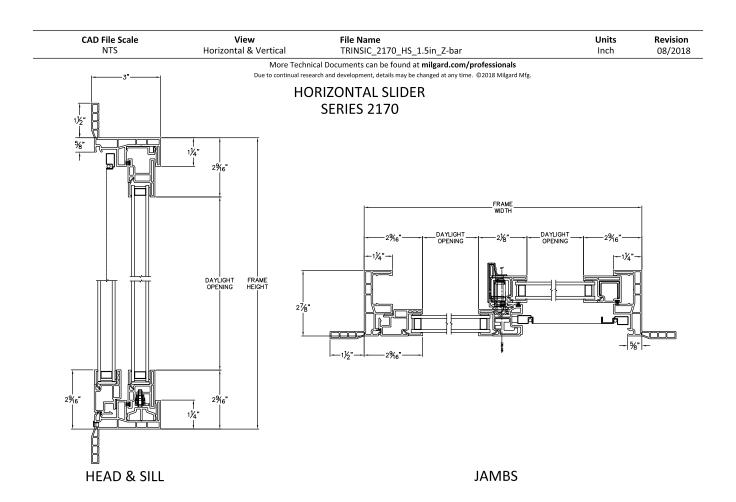
More Technical Documents can be found at milgard.com/professionals

Due to continual research and development, details may be changed at any time. ©2018 Milgard Mfg.





1-1/2" Contour Z-bar





1-1/2" Contour Z-bar - Half Vent Above

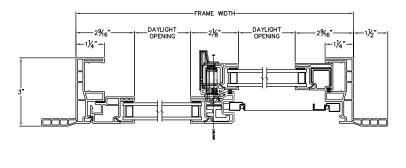
CAD File Scale	View	File Name	Units	Revision
NTS	Horizontal & Vertical	TRINSIC_2170_HVA_1.5in_Z-Bar	Inch	08/2018

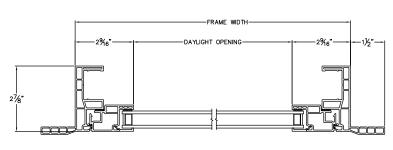
More Technical Documents can be found at milgard.com/professionals

Due to continual research and development, details may be changed at any time. ©2018 Milgard Mfg.

FRAME DAYLIGHT OPENING DAYLIGHT OPENING DAYLIGHT OPENING 1½" 1½"

HALF VENT ABOVE SERIES 2170





JAMBS

HEAD & SILL

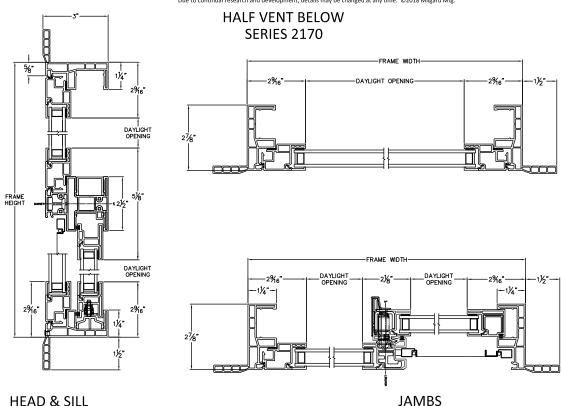


1-1/2" Contour Z-bar - Half Vent Below

CAD File Scale	View	File Name	Units	Revision
NTS	Horizontal & Vertical	TRINSIC_2170_HVB_1.5in_Z-Bar	Inch	08/2018

More Technical Documents can be found at milgard.com/professionals

Due to continual research and development, details may be changed at any time. ©2018 Milgard Mfg.





Double Vent Horizontal Sliding Window

1-3/8" Fin Setback

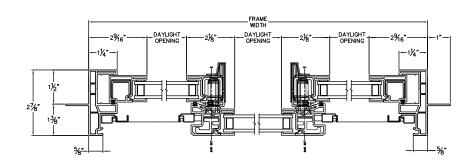
CAD File Scale	View	File Name	Units	Revision
NTS	Horizontal & Vertical	Trinsic_2110_DV_1.375in	Inch	08/2018

More Technical Documents can be found at milgard.com/professionals

Due to continual research and development, details may be changed at any time. ©2018 Milgard Mfg.

2%6" 1½" PRAME HEIGHT DAYLIGHT OPENING





HEAD & SILL JAMBS

Revit, SketchUp, .PDF and .DWG files can be accessed at milgard.com/professionals/technical-resources

Go back to Quick Links



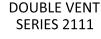
1-3/8" Fin Setback with Stucco Key

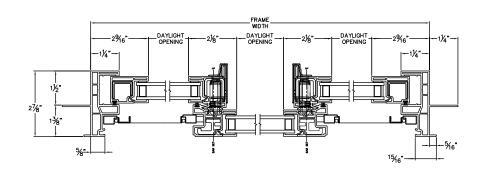


More Technical Documents can be found at milgard.com/professionals

Due to continual research and development, details may be changed at any time. ©2018 Milgard Mfg.

276" 11/4" 29/6" FRAME HEIGHT DAYLIGHT OPENING 11/4" 11/4" 11/4" 11/4" 11/4" 11/4"







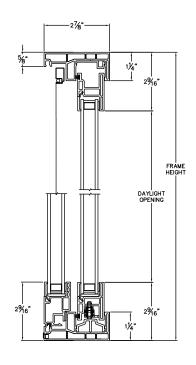
Block Frame

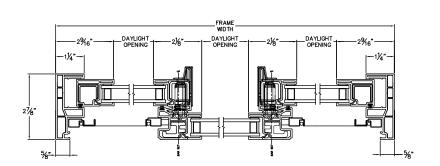
CAD File Scale	View	File Name	Units	Revision
NTS	Horizontal & Vertical	Trinsic_2110_DV_Block	Inch	08/2018

More Technical Documents can be found at milgard.com/professionals

Due to continual research and development, details may be changed at any time. ©2018 Milgard Mfg.

DOUBLE VENT SERIES 2110





HEAD & SILL JAMBS

Revit, SketchUp, .PDF and .DWG files can be accessed at milgard.com/professionals/technical-resources

Go back to Quick Links



1" Fin Setback with Stucco Key

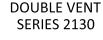
 CAD File Scale
 View
 File Name
 Units
 Revision

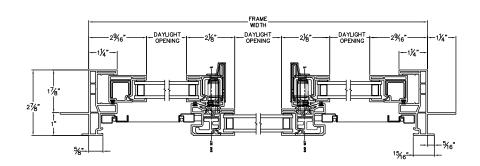
 NTS
 Horizontal & Vertical
 Trinsic_2130_DV_1in Stucco
 Inch
 08/2018

More Technical Documents can be found at milgard.com/professionals

Due to continual research and development, details may be changed at any time. ©2018 Milgard Mfg.

HEAD & SILL





JAMBS

Revit, SketchUp, .PDF and .DWG files can be accessed at milgard.com/professionals/technical-resources

Go back to Quick Links

© Milgard Manufacturing, Inc.



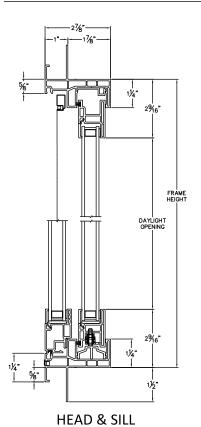
1" Fin Setback with J-channel

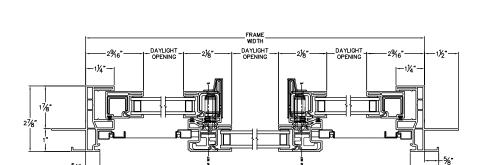


DOUBLE VENT SERIES 2130J

More Technical Documents can be found at milgard.com/professionals

Due to continual research and development, details may be changed at any time. ©2018 Milgard Mfg.





JAMBS

Revit, SketchUp, .PDF and .DWG files can be accessed at milgard.com/professionals/technical-resources

Go back to Quick Links



1-1/2" Contour Z-bar

CAD File Scale	View	File Name	Units	Revision
NTS	Horizontal & Vertical	Trinsic_2170_DV_1.5in Z-Bar	Inch	08/2018

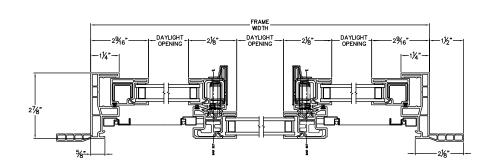
More Technical Documents can be found at milgard.com/professionals

Due to continual research and development, details may be changed at any time. ©2018 Milgard Mfg.

3" 1¼" 2%6" DATIGHT OPENING 1½"

HEAD & SILL

DOUBLE VENT SERIES 2170



JAMBS

Revit, SketchUp, .PDF and .DWG files can be accessed at milgard.com/professionals/technical-resources

Go back to Quick Links



Picture and Radius Window





The Trinsic[™] Series vinyl (PVC) Picture window blends the energy efficiency and low maintenance of vinyl with clean lines and even sightlines.

The result is a window with maximum glass area. Available in white, tan, and clay (select regions), as well as premium painted exteriors. The windows will maintain their color and shape and can be constructed to your exact size specifications.





Please also see:

Components

Options

Hardware


Premium Exterior Vinyl Finishes

Full Lifetime Warranty



Picture and Radius Window

Configurations



Minimum/Maximum Sizes

Picture Window

Min 1º1º

Max 8⁰6⁰

Available Frame Styles

1-3/8" Fin Setback 1" Fin Setback with J-channel 1" Fin Setback with Stucco Key 1-1/2" Contour Z-bar Block Frame (no fin)

NOTE: For engineering approval contact your Milgard representative for any configuration over 40 square feet. Each Milgard Manufacturing plant reserves the right to alter or change sizes and configurations according to location capabilities. Ask your Milgard rep about specialty applications. Windows over 40 square feet shipped open for field glazing. Varies by location.

Not all frame styles available at all Milgard locations. Contact your Milgard Representative for more information.



Drawings - Quick Links

Picture/Radius Window

81—1-3/8" Fin Setback - Step Frame

82—1-3/8" Fin Setback with Stucco Key - Step Frame

83—1" Fin Setback with J-channel - Step Frame

84—1" Fin Setback with Stucco Key - Step Frame

85—1-3/8" Fin Setback - Slider Frame

86—1-3/8" Fin Setback with Stucco Key - Slider Frame

87—1" Fin Setback with Stucco Key - Slider Frame

88—1" Fin Setback with J-channel - Slider Frame

89—1-1/2" Contour Z-bar - Slider Frame

90—Block Frame - Slider Frame

91—1-3/8" Fin Setback - Casement Frame

92—1-3/8" Fin Setback with stucco key - Casement Frame

93—1" Fin Setback with stucco key - Casement Frame

94—1" Fin Setback with J-channel - Casement Frame

95—1.5" Contour Z-bar - Casement Frame

96—Block Frame - Casement Frame

97—2 Lites Vertical - 1-3/8" Fin Setback - Casement Frame

98—2 Lites Vertical - 1-3/8" Fin Setback with stucco key - Casement Frame

99—2 Lites Vertical - 1-3/8" Fin Setback with stucco key - Casement Frame

100—2 Lites Vertical - 1" Fin Setback with stucco key - Casement Frame

101—2 Lites Vertical - 1-1/2" Contour Z-bar - Casement Frame

102—2 Lites Vertical - Block Frame - Casement Frame

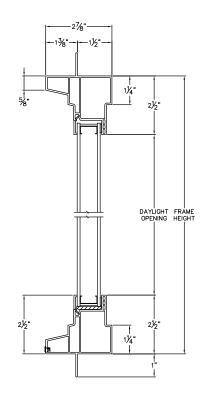


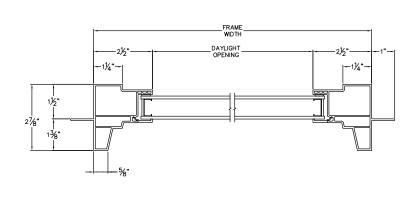
1-3/8" Fin Setback - Step Frame

				-
CAD File Scale	View	File Name	Units	Revision
NTS	Horizontal & Vertical	Trinsic_2340_PW_1.375in	Inch	08/2018

More Technical Documents can be found at milgard.com/professionals

PICTURE WINDOW SERIES 2340







1-3/8" Fin Setback with Stucco Key - Step Frame

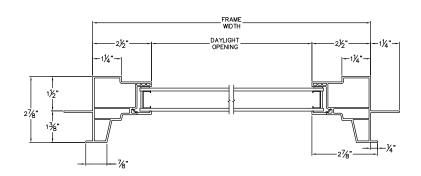
CAD File Scale	View	File Name	Units	Revision
NTS	Horizontal & Vertical	Trinsic_2341_PW_1.375in Stucco	Inch	08/2018

More Technical Documents can be found at milgard.com/professionals

Due to continual research and development, details may be changed at any time. ©2018 Milgard Mfg.

27/6" DAYLIGHT FRAME OPENING HEIGHT 27/6" 11/4" 11/4" 11/4"

PICTURE WINDOW SERIES 2341



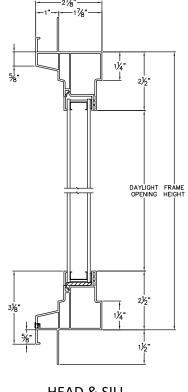


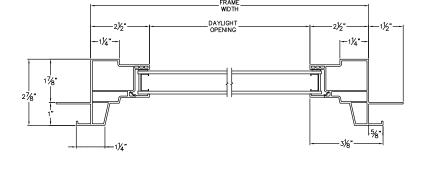
1" Fin Setback with J-channel - Step Frame

				V
CAD File Scale	View	File Name	Units	Revision
NTS	Horizontal & Vertical	Trinsic_2330J_PW_1in J-Channel	Inch	08/2018

More Technical Documents can be found at milgard.com/professionals Due to continual research and development, details may be changed at any time. ©2018 Milgard Mfg.

PICTURE WINDOW SERIES 2330J





HEAD & SILL

JAMBS



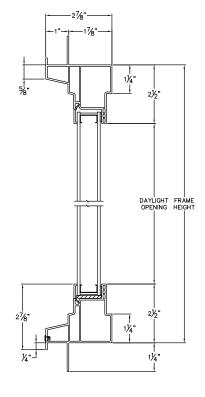
1" Fin Setback with Stucco Key - Step Frame

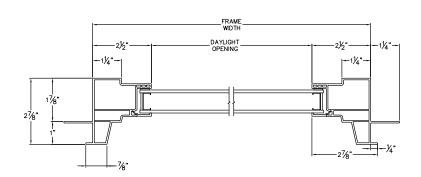
				V
CAD File Scale	View	File Name	Units	Revision
NTS	Horizontal & Vertical	Trinsic_2330_PW_1in Stucco	Inch	08/2018

More Technical Documents can be found at milgard.com/professionals

Due to continual research and development, details may be changed at any time. ©2018 Milgard Mfg.

PICTURE WINDOW SERIES 2330





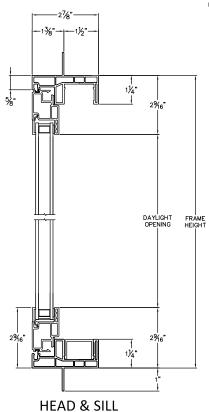


1-3/8" Fin Setback - Slider Frame

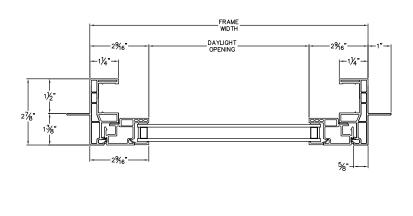


More Technical Documents can be found at milgard.com/professionals

Due to continual research and development, details may be changed at any time. ©2018 Milgard Mfg.



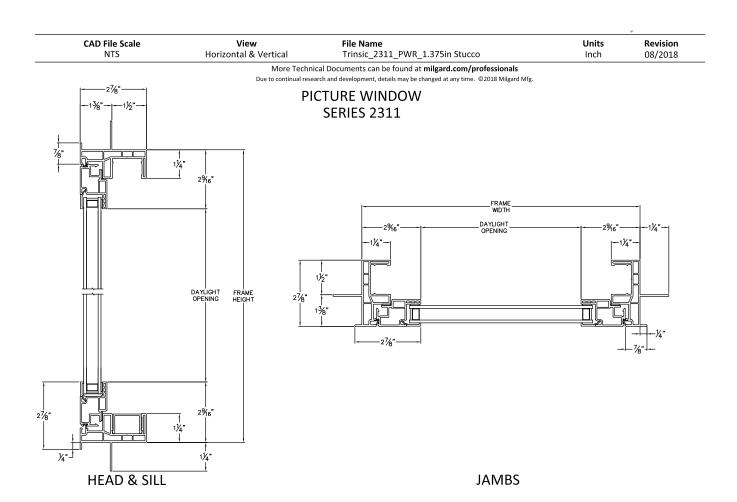
PICTURE WINDOW SERIES 2310



JAMBS



1-3/8" Fin Setback with Stucco Key - Slider Frame

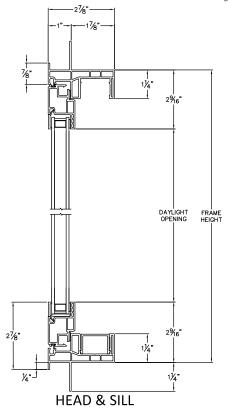


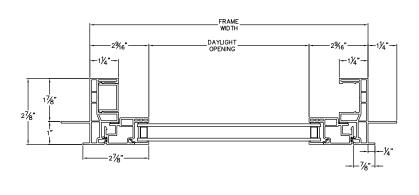


1" Fin Setback with Stucco Key - Slider Frame



PICTURE WINDOW SERIES 2331

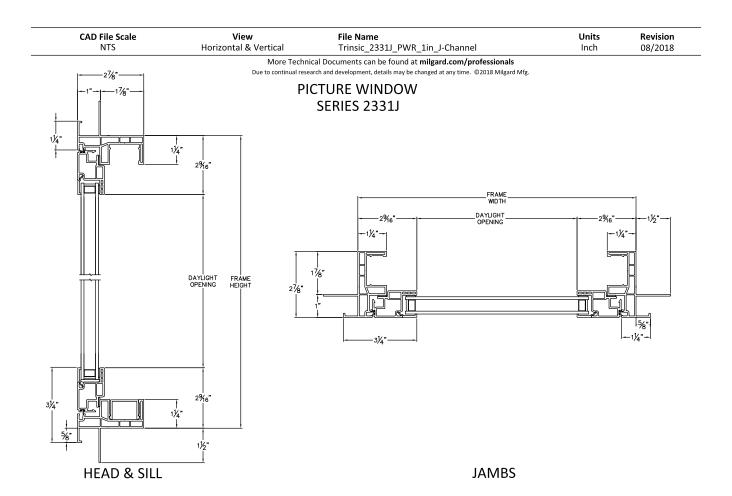




JAMBS



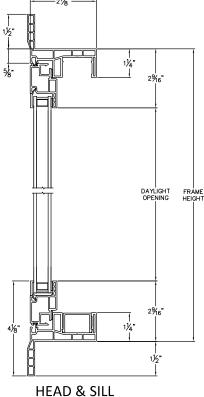
1" Fin Setback with J-channel - Slider Frame

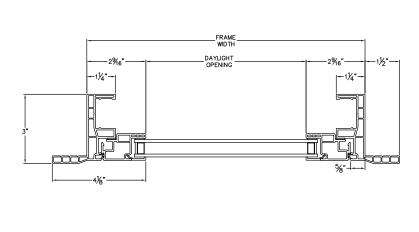




1-1/2" Contour Z-bar - Slider Frame







JAMBS



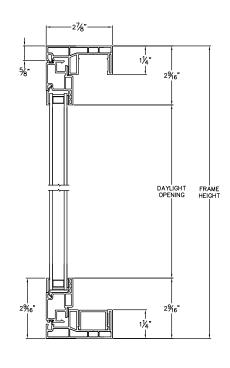
Block Frame - Slider Frame

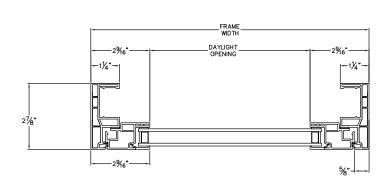
CAD File Scale	View	File Name	Units	Revision
NTS	Horizontal & Vertical	Trinsic_2310_PWR_Block Frame	Inch	08/2018

More Technical Documents can be found at milgard.com/professionals

Due to continual research and development, details may be changed at any time. ©2018 Milgard Mfg.

PICTURE WINDOW SERIES 2310





HEAD & SILL JAMBS



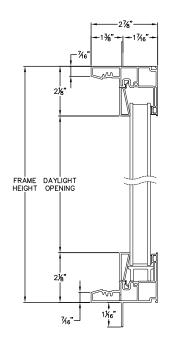
1-3/8" Fin Setback - Casement Frame

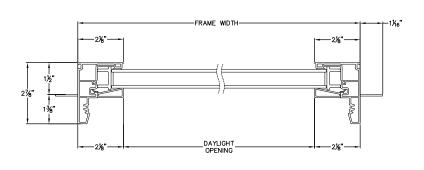
				V
CAD File Scale	View	File Name	Units	Revision
NTS	Horizontal & Vertical	Trinsic_2350_CADG_1.375in	Inch	8/2018

More Technical Documents can be found at milgard.com/professionals

Due to continual research and development, details may be changed at any time. ©2018 Milgard Mfg.

CASEMENT PICTURE WINDOW SERIES 2350





HEAD & SILL JAMBS



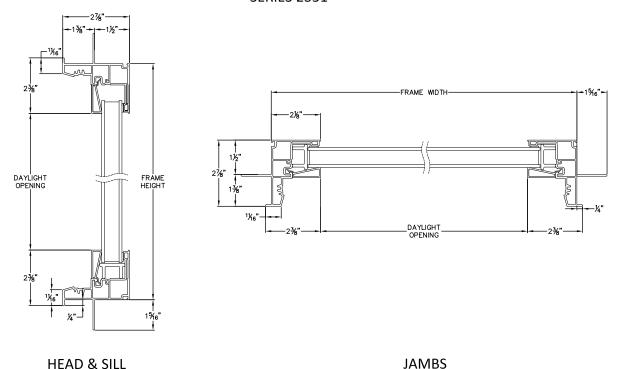
1-3/8" Fin Setback with stucco key - Casement Frame

			V	
CAD File Scale	View	File Name	Units	Revision
NTS	Horizontal & Vertical	Trinsic_2351_CADG_1.375in_stucco	Inch	8/2018

More Technical Documents can be found at milgard.com/professionals

Due to continual research and development, details may be changed at any time. © 2018 Milgard Mfg.

PICTURE WINDOW, CASEMENT FRAME SERIES 2351





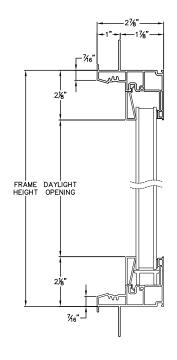
1" Fin Setback with stucco key - Casement Frame

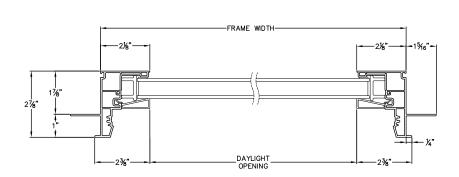
				V
CAD File Scale	View	File Name	Units	Revision
NTS	Horizontal & Vertical	Trinsic_2360_CADG_1in_stucco	Inch	8/2018

More Technical Documents can be found at milgard.com/professionals

Due to continual research and development, details may be changed at any time. ©2018 Milgard Mfg.

CASEMENT PICTURE WINDOW SERIES 2360





HEAD & SILL JAMBS



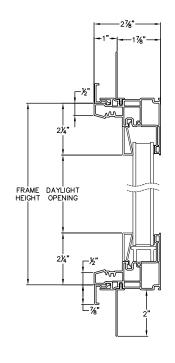
1" Fin Setback with J-channel - Casement Frame

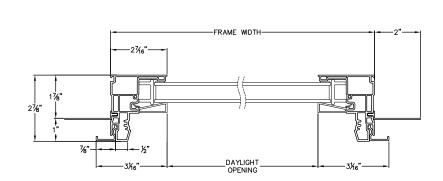
				V
CAD File Scale	View	File Name	Units	Revision
NTS	Horizontal & Vertical	Trinsic_2360J_CADG_1in_j-channel	Inch	8/2018

More Technical Documents can be found at milgard.com/professionals

Due to continual research and development, details may be changed at any time. ©2018 Milgard Mfg.

CASEMENT PICTURE WINDOW SERIES 2360J







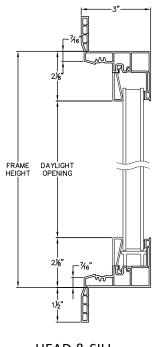
1.5" Contour Z-bar - Casement Frame

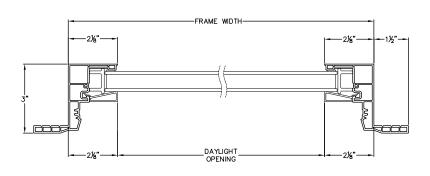
				V
CAD File Scale	View	File Name	Units	Revision
NTS	Horizontal & Vertical	Trinsic_2375_CADG_1.5in_z-bar	Inch	8/2018

More Technical Documents can be found at milgard.com/professionals

Due to continual research and development, details may be changed at any time. ©2018 Milgard Mfg.

CASEMENT PICTURE WINDOW SERIES 2375





HEAD & SILL

JAMBS



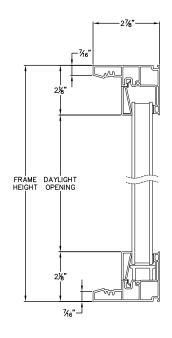
Block Frame - Casement Frame

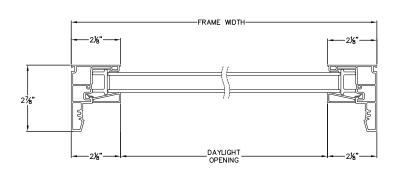
				V
CAD File Scale	View	File Name	Units	Revision
NTS	Horizontal & Vertical	Trinsic_2350_CADG_block	Inch	8/2018

More Technical Documents can be found at milgard.com/professionals

Due to continual research and development, details may be changed at any time. ©2018 Milgard Mfg.

CASEMENT PICTURE WINDOW SERIES 2350







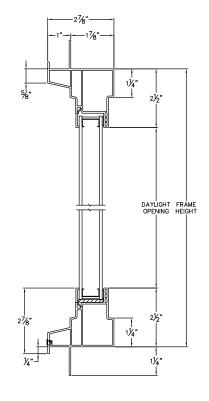
2 Lites Vertical - 1-3/8" Fin Setback - Casement Frame

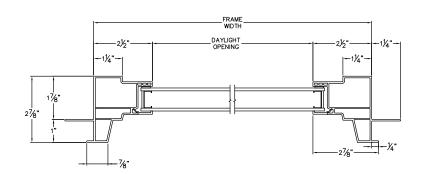
CAD File Scale	View	File Name Trinsic 2330 PW 1in Stucco	Units	Revision
NTS	Horizontal & Vertical		Inch	08/2018
	Tiorizontal & Vertical	1111131C_2330_1 W_11113tdcc0	IIICII	08/2018

More Technical Documents can be found at milgard.com/professionals

Due to continual research and development, details may be changed at any time. ©2018 Milgard Mfg.

PICTURE WINDOW SERIES 2330





HEAD & SILL JAMBS



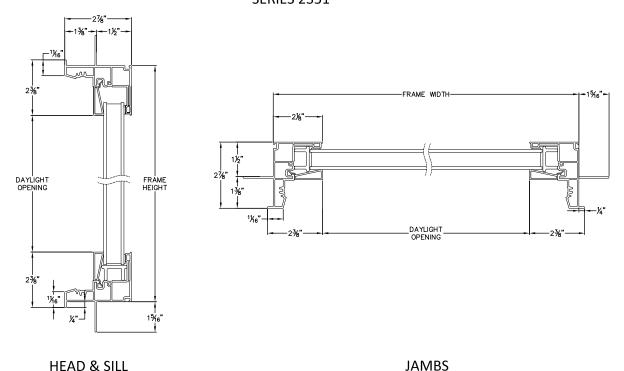
2 Lites Vertical - 1-3/8" Fin Setback with stucco key - Casement Frame

			V	
CAD File Scale	View	File Name	Units	Revision
NTS	Horizontal & Vertical	Trinsic_2351_CADG_1.375in_stucco	Inch	8/2018

More Technical Documents can be found at milgard.com/professionals

Due to continual research and development, details may be changed at any time. © 2018 Milgard Mfg.

PICTURE WINDOW, CASEMENT FRAME SERIES 2351





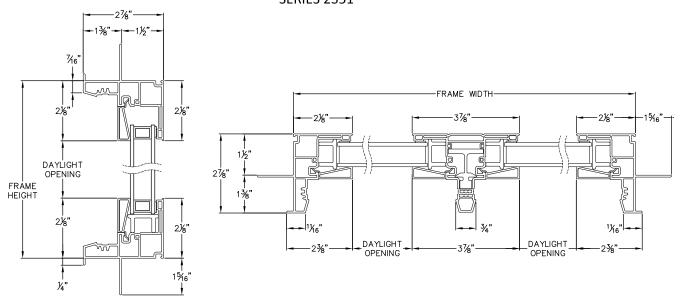
2 Lites Vertical - 1-3/8" Fin Setback with stucco key - Casement Frame

CAD File Scale	View	File Name	Units	Revision
NTS	Horizontal & Vertical	Trinsic_2351_PW2VCA_1.375in_stucco	Inch	8/2018

More Technical Documents can be found at milgard.com/professionals

Due to continual research and development, details may be changed at any time. ©2018 Milgard Mfg.

PICTURE WINDOW SERIES 2351





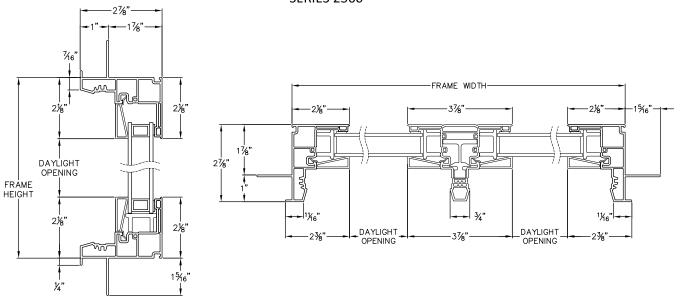
2 Lites Vertical - 1" Fin Setback with stucco key - Casement Frame

CAD File Scale	View	File Name	Units	Revision
NTS	Horizontal & Vertical	Trinsic_2360_PW2VCA_1in_stucco	Inch	8/2018

More Technical Documents can be found at milgard.com/professionals

Due to continual research and development, details may be changed at any time. ©2018 Milgard Mf

PICTURE WINDOW SERIES 2360



HEAD & SILL JAMBS



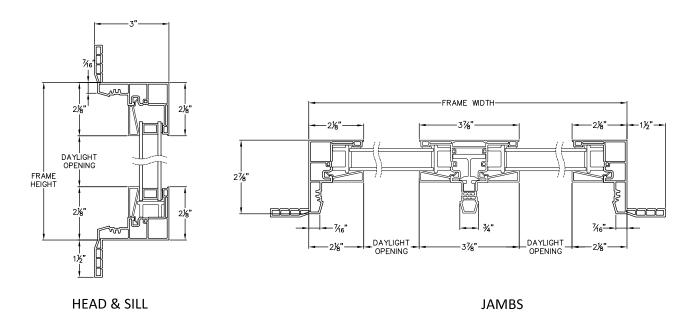
2 Lites Vertical - 1-1/2" Contour Z-bar - Casement Frame

CAD File Scale	View	File Name	Units	Revision
NTS	Horizontal & Vertical	Trinsic_2375_PW2VCA_1.5in_z-bar	Inch	8/2018

More Technical Documents can be found at milgard.com/professionals

Due to continual research and development, details may be changed at any time. ©2018 Milgard Mfg.

PICTURE WINDOW SERIES 2375



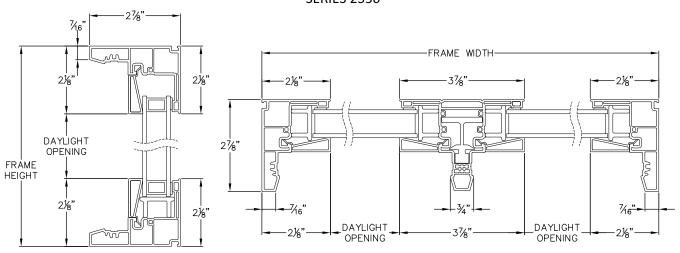


2 Lites Vertical - Block Frame - Casement Frame

CAD File Scale	View	File Name	Units	Revision
NTS	Horizontal & Vertical	Trinsic_2350_PW2VCA_block	Inch	8/2018


More Technical Documents can be found at milgard.com/professionals

PICTURE WINDOW SERIES 2350









The Trinsic[™] Series vinyl (PVC) Single Hung window blends the energy efficiency and low maintenance of vinyl with clean lines and even sightlines.

The result is a window with maximum glass area. Available in white, tan, and clay (select regions), as well as premium painted exteriors. The windows will maintain their color and shape and can be constructed to your exact size specifications.

Please also see:

Components

Options

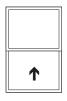
Hardware

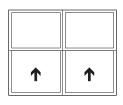
Premium Exterior Vinyl Finishes

Full Lifetime Warranty



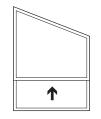
Configurations



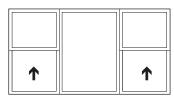


Single Hung

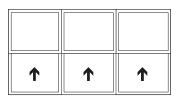
Double Single Hung



Gable Top Single Hung



Double Single Hung/Center Lite



Triple Single Hung

Minimum/Maximum Sizes

Single-Hung

Min 1°2°
 Max 4°6°

Triple Single-Hung

- $Min 3^{\circ}2^{6}$ $Max 9^{\circ}6^{3}$

Available Frame Styles

1-3/8" Nail Fin Setback

1" Nail Fin Setback with Stucco Key

1" Nail Fin Setback with J-Channel

1-1/2" Contour Z-bar Block Frame (no fin)

NOTE: For engineering approval contact your Milgard representative for any configuration over 40 square feet. Each Milgard Manufacturing plant reserves the right to alter or change sizes and configurations according to location capabilities. Ask your Milgard rep about specialty applications. Windows over 40 square feet shipped open for field glazing. Varies by location.

Not all frame styles available at all Milgard locations. Contact your Milgard Representative for more information.



Drawings - Quick Links

Single Hung Window

106—1-3/8" Fin Setback

107—1-3/8" Fin Setback with Stucco Key

108—Single Hung Above - 1-3/8" Fin Setback

109—Single Hung Below - 1-3/8" Fin Setback

110—Single Hung Above - 1-3/8" Fin Setback with Stucco Key

111—Single Hung Below - 1-3/8" Fin Setback with Stucco Key

112—Triple Single Hung - 1-3/8" Fin Setback

113—Triple Single Hung - 1-3/8" Fin Setback with Stucco Key

114—Block Frame

115—Single Hung Above - Block Frame

116—Single Hung Below - Block Frame

117—Triple Single Hung - Block Frame

118—1" Fin Setback with J-channel

119—1" Fin Setback with Stucco Key

120—Single Hung Above - 1" Fin Setback with Stucco Key

121—Triple Single Hung - 1" Fin Setback with Stucco Key

122—Single Hung Below - 1" Fin Setback with Stucco Key

123—Single Hung Above - 1" Fin Setback with J-Channel

124—Single Hung Below - 1" Fin Setback with J-Channel

125—Triple Single Hung - 1" Fin Setback with J-channel

126—1-1/2" Z-bar

127—Single Hung Above - 1-1/2" Contour Z-bar

128—Single Hung Below - 1-1/2" Contour Z-bar

129—Triple Single Hung - 1-1/2" Contour Z-bar

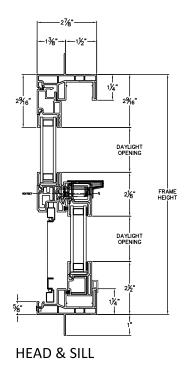


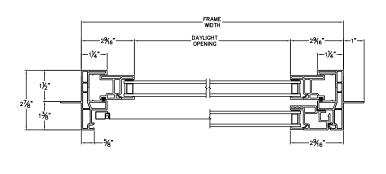
1-3/8" Fin Setback

CAD File Scale	View	File Name	Units	Revision
NTS	Horizontal & Vertical	Trinsic_2210_SH_1.375in	Inch	08/2018

More Technical Documents can be found at milgard.com/professionals

SINGLE HUNG SERIES 2210





JAMBS



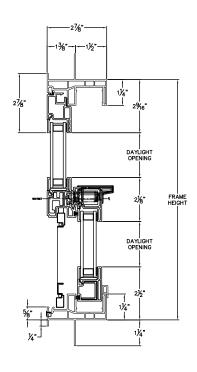
1-3/8" Fin Setback with Stucco Key

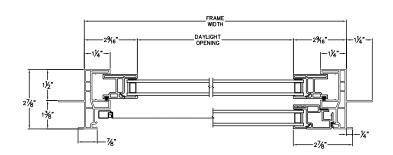
CAD File Scale	View	File Name	Units	Revision
NTS	Horizontal & Vertical	Trinsic_2211_SH_1.375in_Stucco	Inch	08/2018

More Technical Documents can be found at milgard.com/professionals

Due to continual research and development, details may be changed at any time. ©2018 Milgard Mfg.

SINGLE HUNG SERIES 2211

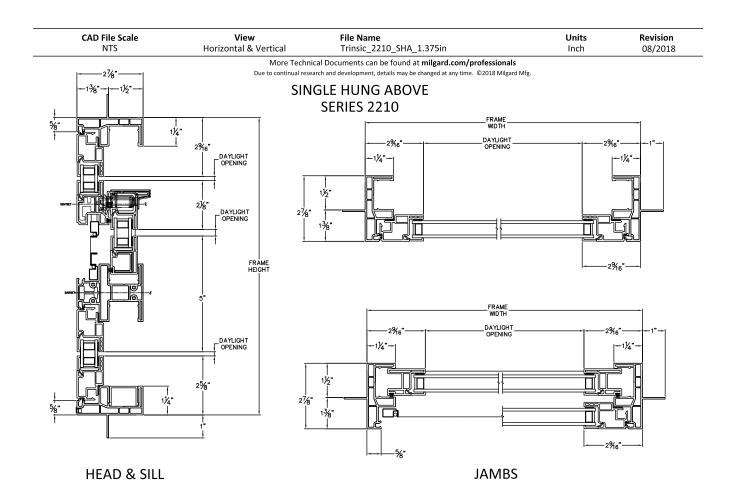




HEAD & SILL JAMBS

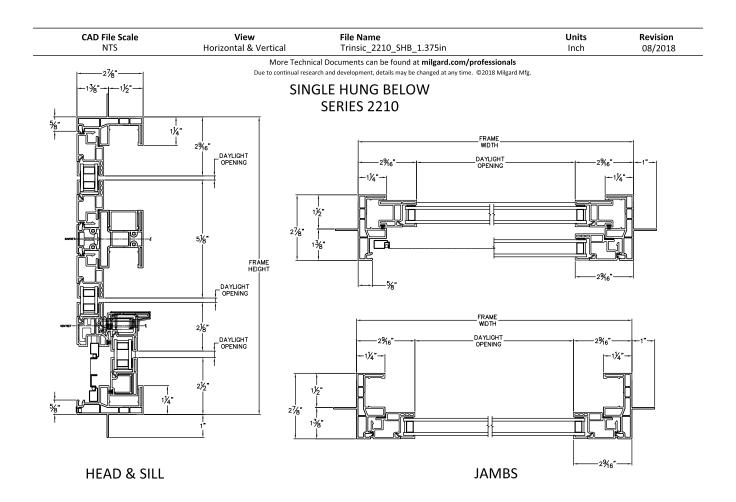


Single Hung Above - 1-3/8" Fin Setback



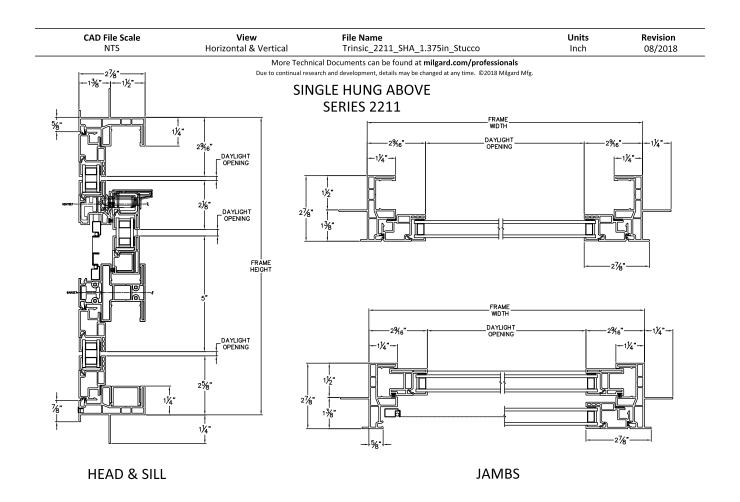


Single Hung Below - 1-3/8" Fin Setback



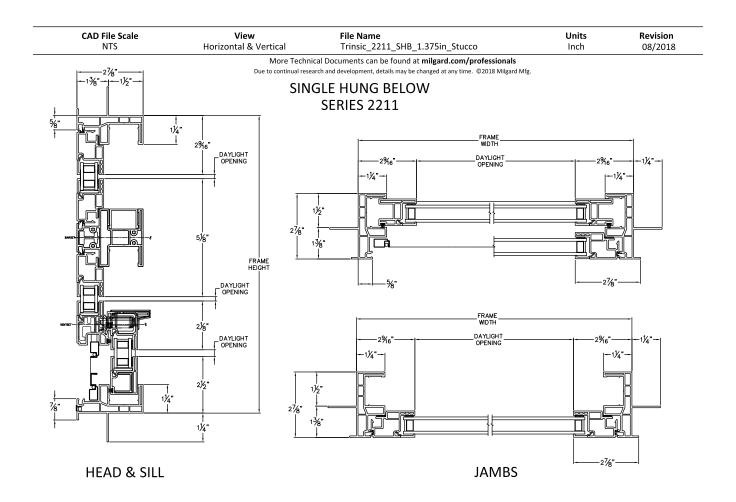


Single Hung Above - 1-3/8" Fin Setback with Stucco Key





Single Hung Below - 1-3/8" Fin Setback with Stucco Key





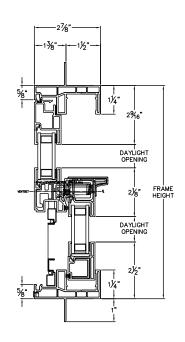
Triple Single Hung - 1-3/8" Fin Setback

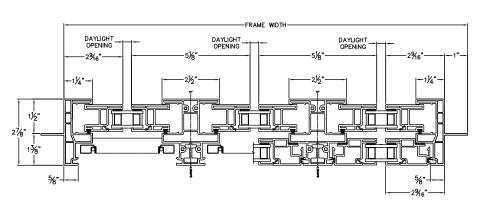
CAD File Scale	View	File Name	Units	Revision
NTS	Horizontal & Vertical	Trinsic_2210_TSH_1.375in	Inch	08/2018

More Technical Documents can be found at milgard.com/professionals

Due to continual research and development, details may be changed at any time. ©2018 Milgard Mfg.

TRIPLE SINGLE HUNG SERIES 2210





HEAD & SILL JAMBS



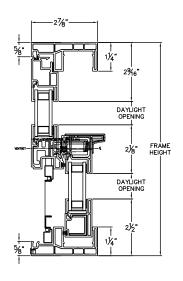
Triple Single Hung - 1-3/8" Fin Setback with Stucco Key

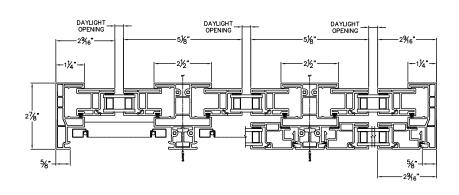
CAD File Scale	View	File Name	Units	Revision
NTS	Horizontal & Vertical	Trinsic_2210_TSH_Block	Inch	08/2018

More Technical Documents can be found at milgard.com/professionals

Due to continual research and development, details may be changed at any time. ©2018 Milgard Mfg.

TRIPLE SINGLE HUNG SERIES 2210





HEAD & SILL JAMBS



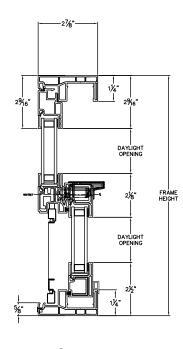
Block Frame

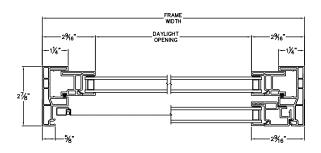
CAD File Scale	View	File Name	Units	Revision
NTS	Horizontal & Vertical	Trinsic_2210_SH_Block	Inch	08/2018

More Technical Documents can be found at milgard.com/professionals

Due to continual research and development, details may be changed at any time. ©2018 Milgard Mfg.

SINGLE HUNG **SERIES 2210**

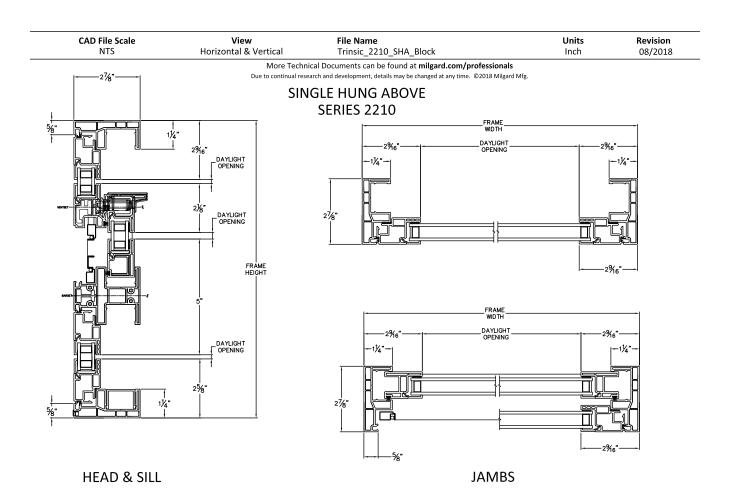




HEAD & SILL JAMBS

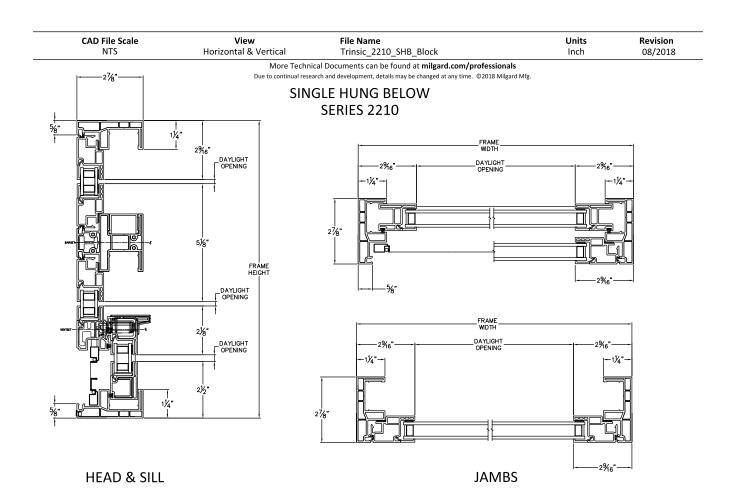


Single Hung Above - Block Frame





Single Hung Below - Block Frame





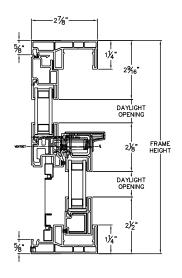
Triple Single Hung - Block Frame

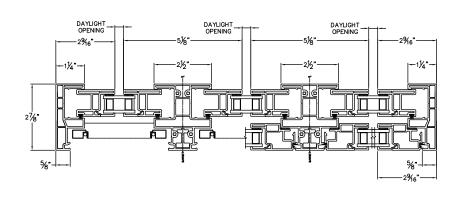
CAD File Scale	View	File Name	Units	Revision
NTS	Horizontal & Vertical	Trinsic_2210_TSH_Block	Inch	08/2018

More Technical Documents can be found at milgard.com/professionals

Due to continual research and development, details may be changed at any time. ©2018 Milgard Mfg.

TRIPLE SINGLE HUNG SERIES 2210





HEAD & SILL JAMBS



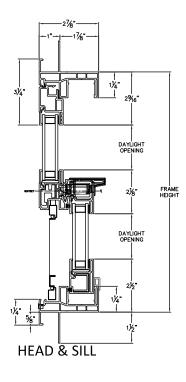
1" Fin Setback with J-channel

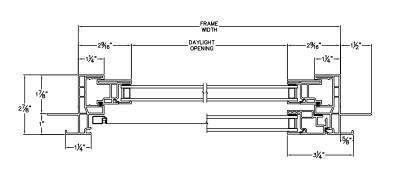
CAD File Scale	View	File Name	Units	Revision
NTS	Horizontal & Vertical	Trinsic_2230J_SH_1in_J-Channel	Inch	08/2018

More Technical Documents can be found at milgard.com/professionals

Due to continual research and development, details may be changed at any time. ©2018 Milgard Mfg.

SINGLE HUNG SERIES 2230J





JAMBS



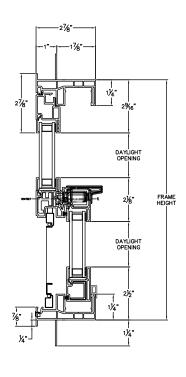
1" Fin Setback with Stucco Key

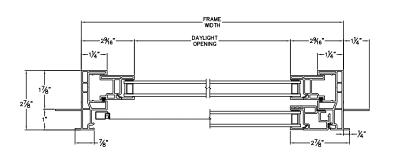
CAD File Scale	View	File Name	Units	Revision
NTS	Horizontal & Vertical	Trinsic_2230_SH_1in_Stucco	Inch	08/2018

More Technical Documents can be found at milgard.com/professionals

Due to continual research and development, details may be changed at any time. ©2018 Milgard Mfg.

SINGLE HUNG SERIES 2230

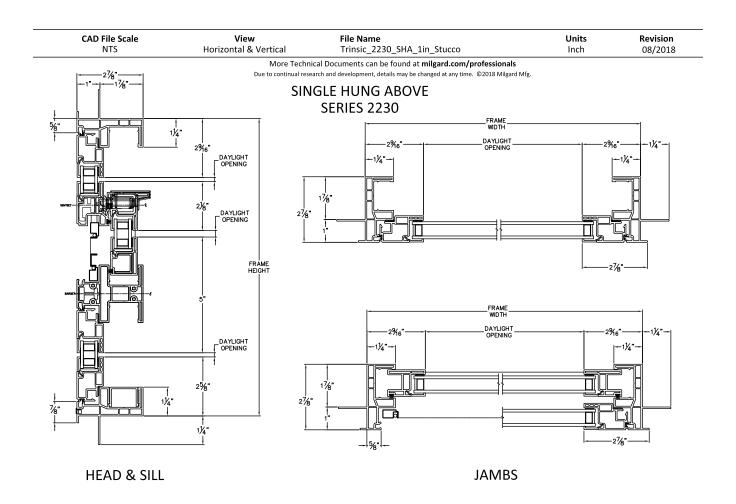




HEAD & SILL JAMBS



Single Hung Above - 1" Fin Setback with Stucco Key





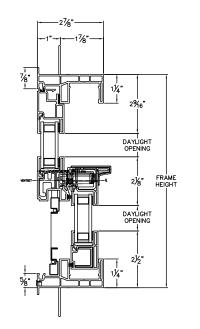
Triple Single Hung - 1" Fin Setback with Stucco Key

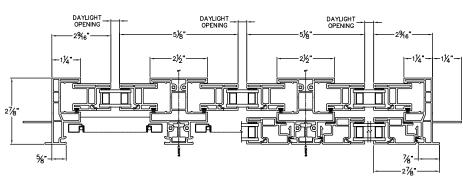
CAD File Scale	View	File Name	Units	Revision
NTS	Horizontal & Vertical	Trinsic_2230_TSH_1in_Stucco	Inch	08/2018

More Technical Documents can be found at milgard.com/professionals

Due to continual research and development, details may be changed at any time. ©2018 Milgard Mfg.

TRIPLE SINGLE HUNG SERIES 2230

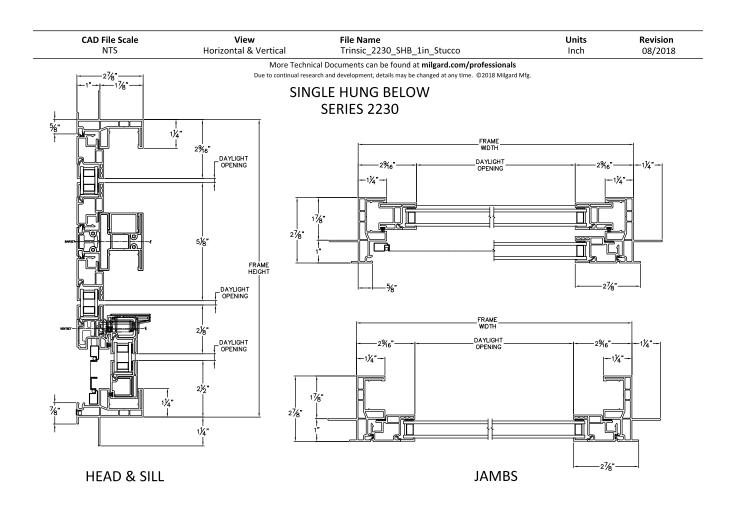




HEAD & SILL JAMBS

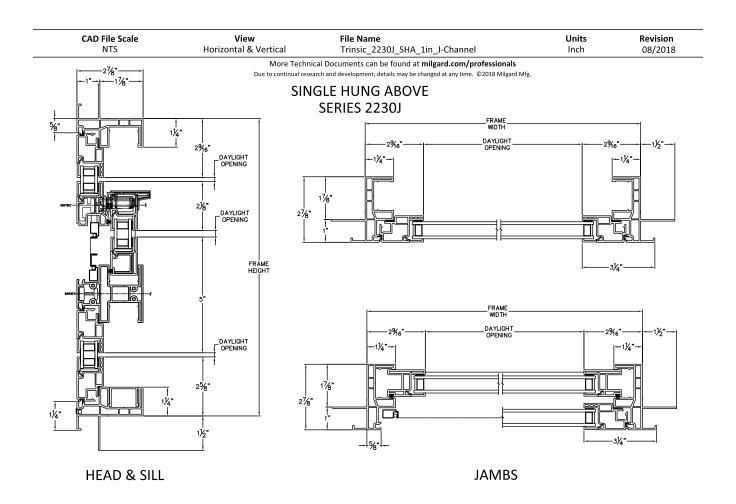


Single Hung Below - 1" Fin Setback with Stucco Key



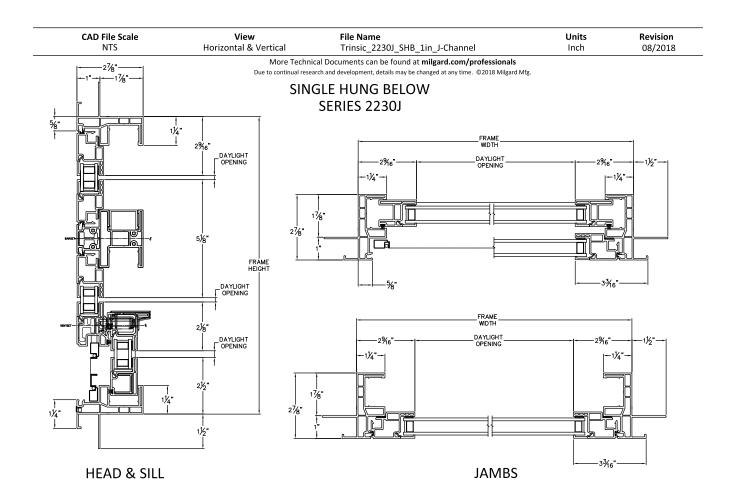


Single Hung Above - 1" Fin Setback with J-Channel





Single Hung Below - 1" Fin Setback with J-Channel





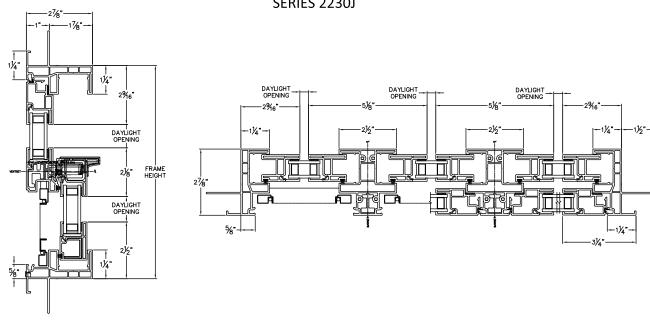
Triple Single Hung - 1" Fin Setback with J-channel

CAD File Scale	View	File Name	Units	Revision
NTS	Horizontal & Vertical	Trinsic_2230J_TSH_1in_J-Channel	Inch	08/2018

More Technical Documents can be found at milgard.com/professionals

Due to continual research and development, details may be changed at any time. ©2018 Milgard Mfg.

TRIPLE SINGLE HUNG SERIES 2230J



HEAD & SILL JAMBS

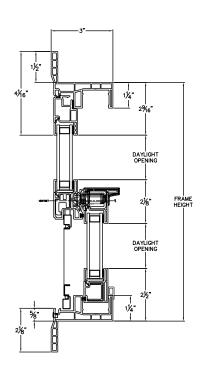


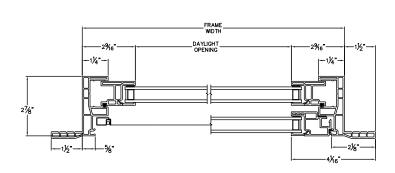
1-1/2" Z-bar

CAD File Scale	View	File Name	Units	Revision
NTS	Horizontal & Vertical	Trinsic_2270_SH_1.5in_Z-Bar	Inch	08/2018

More Technical Documents can be found at milgard.com/professionals

SINGLE HUNG SERIES 2270

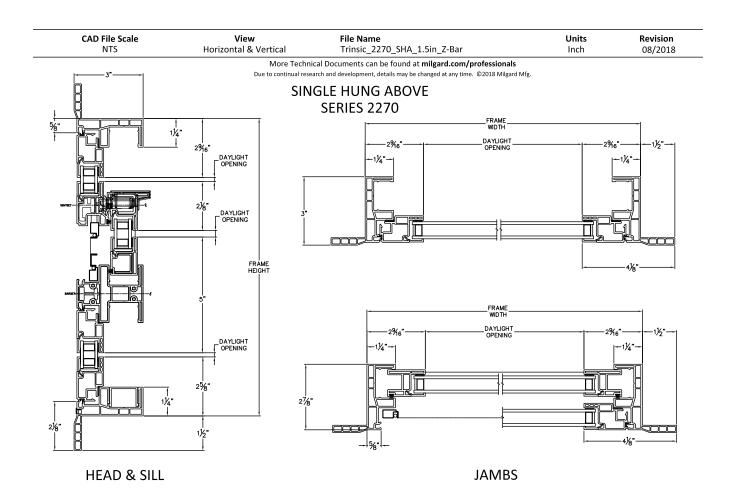




HEAD & SILL JAMBS

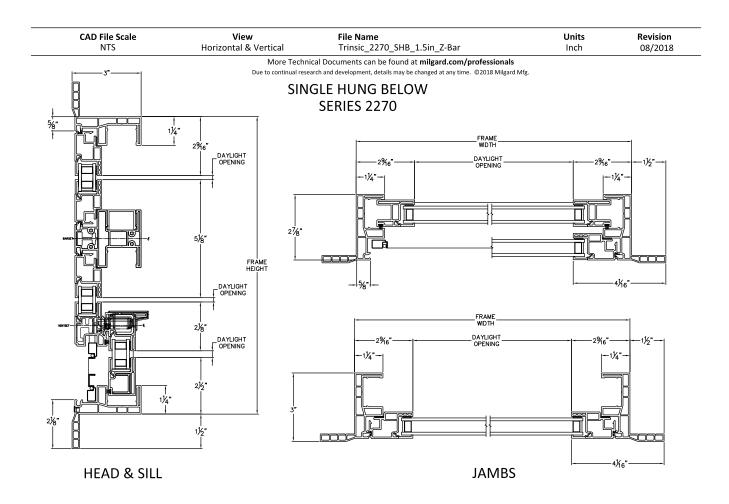


Single Hung Above - 1-1/2" Contour Z-bar





Single Hung Below - 1-1/2" Contour Z-bar





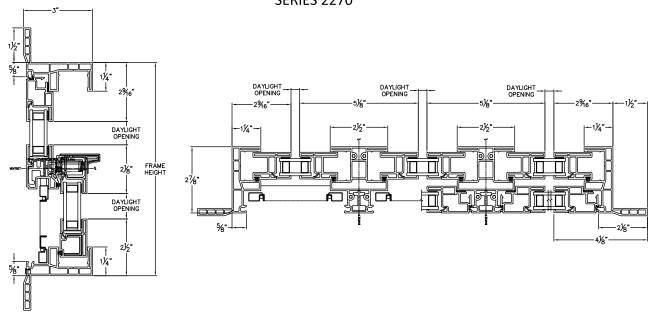
Triple Single Hung - 1-1/2" Contour Z-bar

CAD File Scale	View	File Name	Units	Revision
NTS	Horizontal & Vertical	Trinsic_2270_TSH_1.5in_Z-Bar	Inch	08/2018

More Technical Documents can be found at milgard.com/professionals

Due to continual research and development, details may be changed at any time. ©2018 Milgard Mfg.

TRIPLE SINGLE HUNG SERIES 2270



HEAD & SILL JAMBS





The Trinsic[™] Series vinyl (PVC) sliding glass door blends the energy efficiency and low maintenance of vinyl with clean lines and even sightlines.

The result is a more contemporary look with maximum glazing area. Available in White, Tan or premium painted upgrade homogenous window frames, the durable vinyl exterior will never need painting. The windows will maintain their color and shape and can be constructed to your exact size specifications.



Please also see:

Components

Options

Hardware

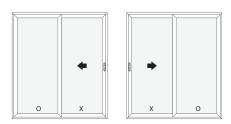
Premium Exterior Vinyl Finishes

Full Lifetime Warranty



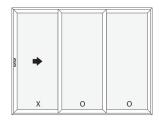
Configurations

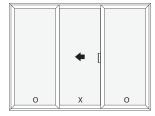
2 PANEL

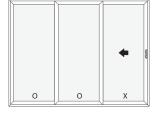


3 PANEL

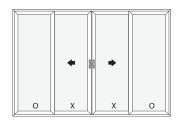
Center operable panel can be handed left or right







4 PANEL



NOTE: For engineering approval contact your Milgard representative for any configuration over 40 square feet. Each Milgard Manufacturing plant reserves the right to alter or change sizes and configurations according to location capabilities. Ask your Milgard rep about specialty applications. Windows over 40 square feet shipped open for field glazing. Varies by location.

Not all frame styles available at all Milgard locations. Contact your Milgard Representative for more information.

Minimum/Maximum Sizes

Sliding Door - 2 panel

- Min 5°68 Max 8°8°

Sliding Door - 3 panel

- Min 9°68 Max 12°8°

Sliding Door - 4 panel

- Min 10^o6⁸ Max 16^o8^o

Available Frame Styles

1-3/8" Fin Setback 1" Fin Setback 1" Fin Setback with Stucco Key 1-1/2" Contour Z-bar Block Frame (no fin)



Drawings - Quick Links

Sliding Patio Door

133—XO 1-3/8" Fin Setback

134—XO with -3/8" Fin Setback with Stucco Key

135—XO Block Frame

136—XO 1" Fin Setback

137—XO 1" Fin Setback with Stucco Key

138—XO 2-1/4" Contour Z-bar

139—OXO 1-3/8" Fin Setback

140—OXO 1-3/8" Fin Setback with Stucco Key

141—OXO Block Frame

142—OXO 1" Fin Setback

143—OXO 1" Fin Setback with Stucco Key

144—OXO 2-1/4" Contour Z-Bar

145—XOO 1-3/8" Fin Setback

146—XOO 1-3/8" Fin Setback with Stucco Key

147—XOO Block Frame

148—XOO 1" Fin Setback

149—XOO 1" Fin Setback with Stucco Key

150—XOO 2-1/4" Contour Z-Bar

151—OXXO 1-3/8" Fin Setback

152—OXXO 1-3/8" Fin Setback with Stucco Key

153—OXXO Block Frame

154—OXXO 1" Fin Setback

155—OXXO 1" Fin Setback with Stucco Key

156—OXXO 2-1/4" Contour Z-Bar



XO 1-3/8" Fin Setback

CAD File Scale	View	File Name	Units	Revision
NTS	Horizontal & Vertical	TRINSIC_2610_SGD_XO_1.375in FIN SET BACK	Inch	03/2018

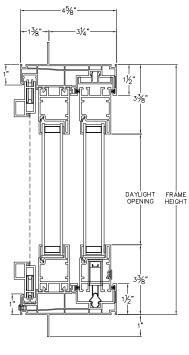
More Technical Documents can be found at milgard.com/professionals

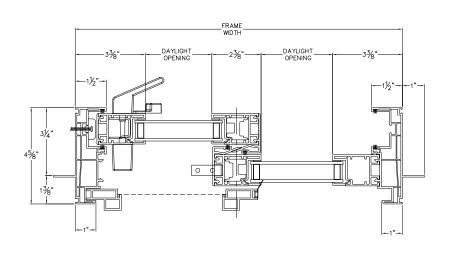
Due to continual research and development, details may be changed at any time. ©2018 Milgard Mfg.

SLIDING DOOR SERIES 2610

XO Configuration Shown

OX Configuration also available





HEAD & SILL JAMBS



XO with -3/8" Fin Setback with Stucco Key

CAD File Scale	View	File Name	Units	Revision
NTS	Horizontal & Vertical	TRINSIC_2610_SGD_XO_1.375in FIN SET BACK_STUCCO KEY	Inch	03/2018

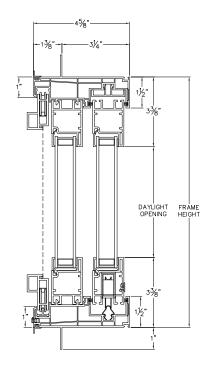
More Technical Documents can be found at milgard.com/professionals

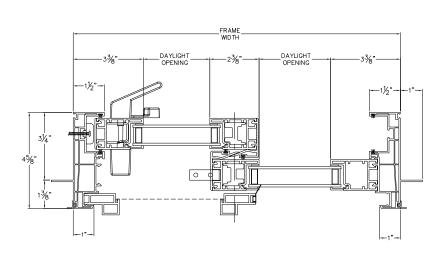
Due to continual research and development, details may be changed at any time. ©2018 Milgard Mfg.

SLIDING DOOR SERIES 2610

XO Configuration Shown

OX Configuration also available





HEAD & SILL

JAMBS



XO Block Frame

CAD File Scale	View	File Name	Units	Revision
NTS	Horizontal & Vertical	TRINSIC_2610_SGD_XO_BLOCK FRAME	Inch	03/2018

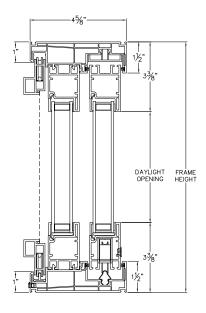
More Technical Documents can be found at milgard.com/professionals

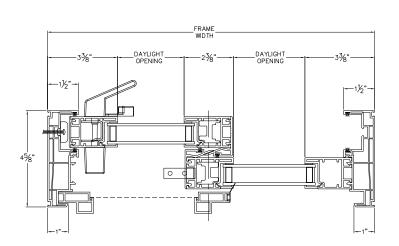
Due to continual research and development, details may be changed at any time. ©2018 Milgard Mfg.

SLIDING DOOR SERIES 2610

XO Configuration Shown

OX Configuration also available





HEAD & SILL JAMBS



XO 1" Fin Setback

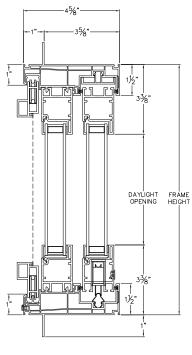
CAD File Scale	View	File Name	Units	Revision
NTS	Horizontal & Vertical	TRINSIC_2630_SGD_XO_1 In FIN SET BACK	Inch	03/2018

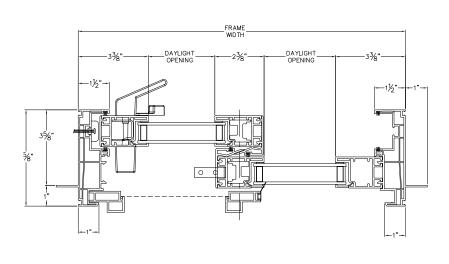
More Technical Documents can be found at milgard.com/professionals

Due to continual research and development, details may be changed at any time. ©2018 Milgard Mfg.

SLIDING DOOR SERIES 2630 XO Configuration Shown

OX Configuration also available





HEAD & SILL

JAMBS



XO 1" Fin Setback with Stucco Key

CAD File Scale	View	File Name	Units	Revision
NTS	Horizontal & Vertical	TRINSIC_2630_SGD_XO_1 In FIN SET BACK_STUCCO KEY	Inch	04/2018

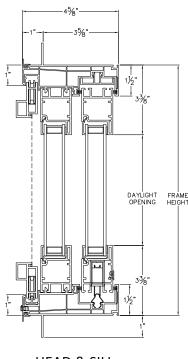
More Technical Documents can be found at milgard.com/professionals

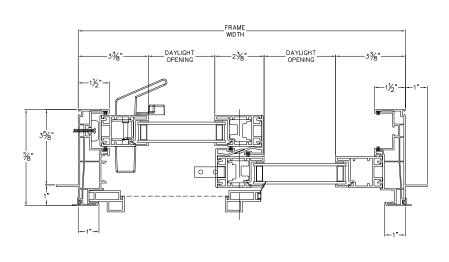
Due to continual research and development, details may be changed at any time. ©2018 Milgard Mfg.

SLIDING DOOR SERIES 2630

XO Configuration Shown

OX Configuration also available

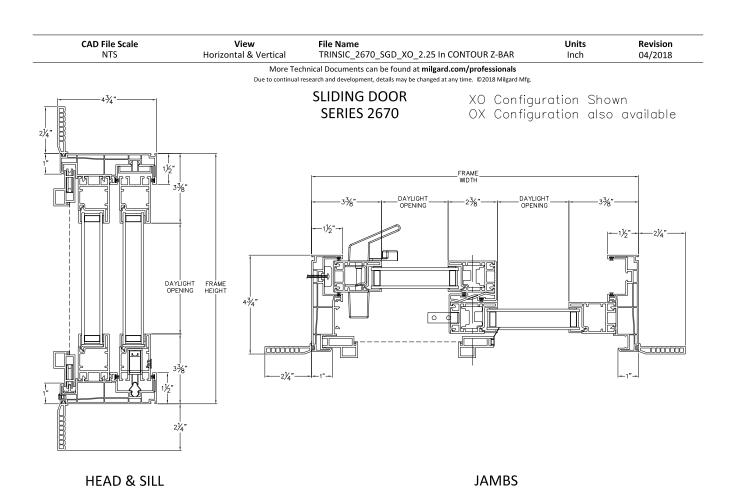




HEAD & SILL JAMBS



XO 2-1/4" Contour Z-bar





OXO 1-3/8" Fin Setback

CAD File Scale	View	File Name	Units	Revision
NTS	Horizontal & Vertical	TRINSIC_2610_SGD_OXO_1.375in FIN SET BACK	Inch	04/2018

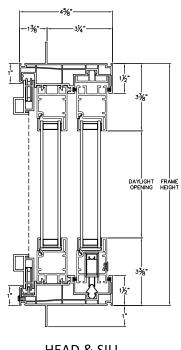
More Technical Documents can be found at milgard.com/professionals

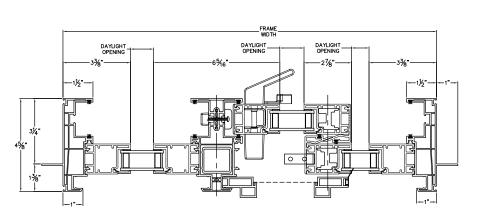
Due to continual research and development, details may be changed at any time. ©2018 Milgard Mfg.

SLIDING DOOR SERIES 2610

OXO (R) Configuration Shown

OXO (L) Configuration also available





HEAD & SILL JAMBS



OXO 1-3/8" Fin Setback with Stucco Key

 CAD File Scale
 View
 File Name
 Units
 Revision

 NTS
 Horizontal & Vertical
 TRINSIC_2610_SGD_OXO_1.375in FIN SET BACK_STUCCO KEY
 Inch
 04/2018

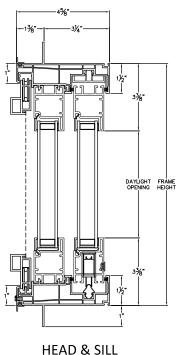
More Technical Documents can be found at milgard.com/professionals

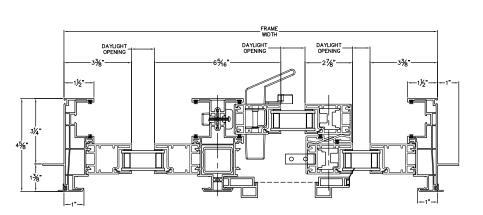
Due to continual research and development, details may be changed at any time. $\,$ ©2018 Milgard Mfg.

SLIDING DOOR SERIES 2610

OXO (R) Configuration Shown

OXO (L) Configuration also available





HEAD & SILL JAMBS



OXO Block Frame

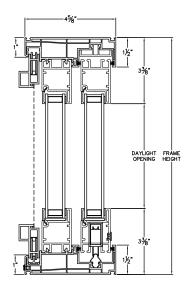
CAD File Scale	View	File Name	Units	Revision
NTS	Horizontal & Vertical	TRINSIC_2610_SGD_OXO_BLOCK FRAME	Inch	04/2018

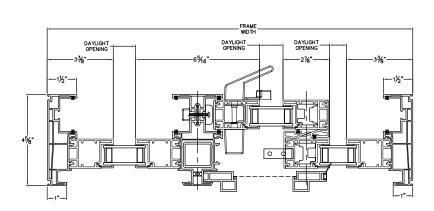
More Technical Documents can be found at milgard.com/professionals Due to continual research and development, details may be changed at any time. ©2018 Milgard Mfg.

SLIDING DOOR SERIES 2610

OXO (R) Configuration Shown

OXO (L) Configuration also available





HEAD & SILL JAMBS



OXO 1" Fin Setback

CAD File Scale	View	File Name	Units	Revision
NTS	Horizontal & Vertical	TRINSIC_2630_SGD_OXO_1 In FIN SET BACK	Inch	04/2018

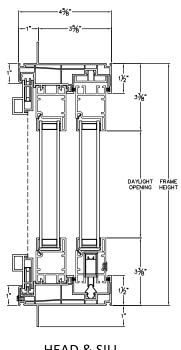
More Technical Documents can be found at milgard.com/professionals

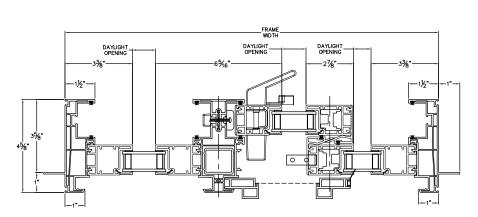
Due to continual research and development, details may be changed at any time. ©2018 Milgard Mfg.

SLIDING DOOR SERIES 2630

OXO (R) Configuration Shown

OXO (L) Configuration also available





HEAD & SILL JAMBS



OXO 1" Fin Setback with Stucco Key

CAD File Scale View File Name Units Revision Inch TRINSIC_2630_SGD_OXO_1 In FIN SET BACK_STUCCO KEY Horizontal & Vertical 04/2018 NTS

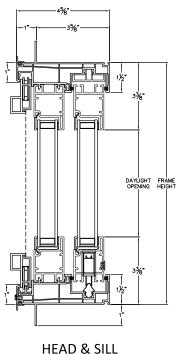
More Technical Documents can be found at milgard.com/professionals

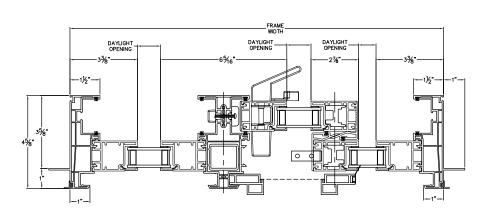
Due to continual research and development, details may be changed at any time. ©2018 Milgard Mfg.

SLIDING DOOR **SERIES 2630**

OXO (R) Configuration Shown

OXO (L) Configuration also available

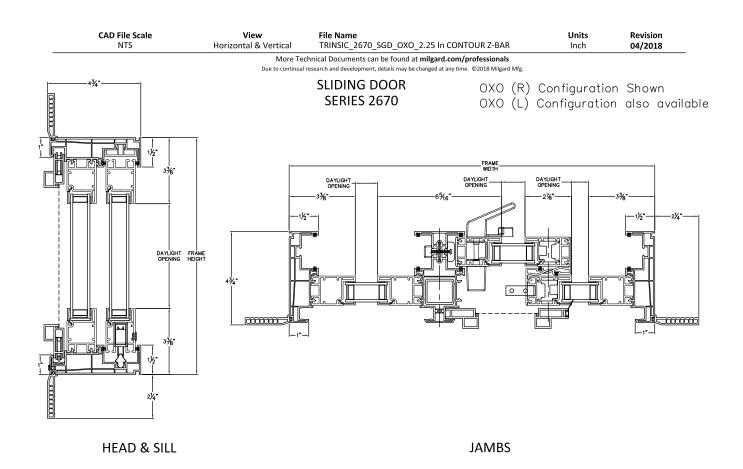




JAMBS



OXO 2-1/4" Contour Z-Bar





XOO 1-3/8" Fin Setback

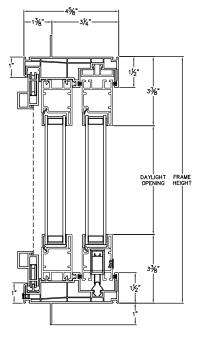
CAD File Scale	View	File Name	Units	Revision
NTS	Horizontal & Vertical	Trinsic_2610_SGD_XOO_1.375in FIN SET BACK	Inch	04/2018

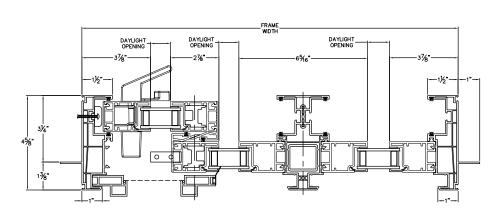
More Technical Documents can be found at milgard.com/professionals

Due to continual research and development, details may be changed at any time. ©2018 Milgard Mfg

SLIDING DOOR SERIES 2610 XOO Configuration shown

OOX Configuration also available







XOO 1-3/8" Fin Setback with Stucco Key

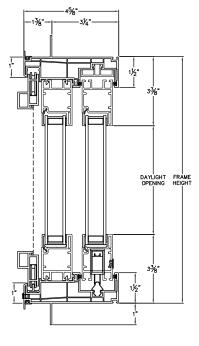
CAD File Scale	View	File Name	Units	Revision
NTS	Horizontal & Vertical	Trinsic_2610_SGD_XOO_1.375in FIN SET BACK W_STUCCO KEY	Inch	04/2018

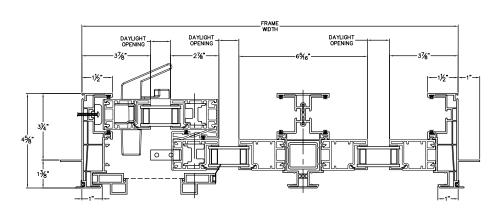
More Technical Documents can be found at milgard.com/professionals

Due to continual research and development, details may be changed at any time. ©2018 Milgard Mfg

SLIDING DOOR SERIES 2610 XOO Configuration shown

OOX Configuration also available







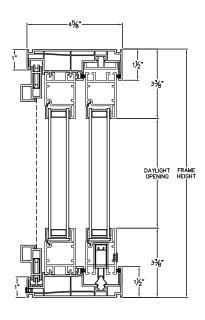
XOO Block Frame

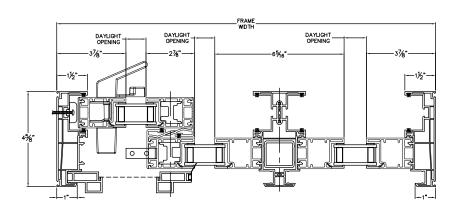
CAD File Scale	View	File Name	Units	Revision
NTS	Horizontal & Vertical	TRINSIC_2610_SGD_XOO_BLOCK FRAME	Inch	05/2018

More Technical Documents can be found at milgard.com/professionals

Due to continual research and development, details may be changed at any time. ©2018 Milgard Mf

SLIDING DOOR SERIES 2610 XOO Configuration shown OOX Configuration also available





TARADC



XOO 1" Fin Setback

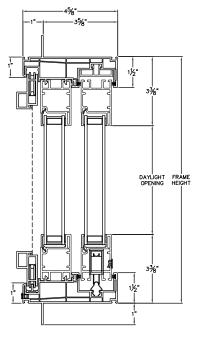
CAD File Scale	View	File Name	Units	Revision
NTS	Horizontal & Vertical	Trinsic_2630_SGD_XOO_1in FIN SET BACK	Inch	04/2018

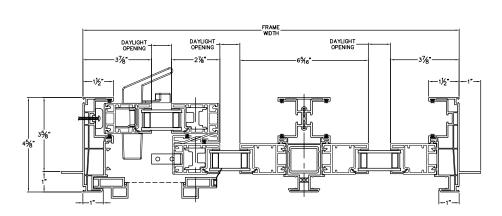
More Technical Documents can be found at milgard.com/professionals

Due to continual research and development, details may be changed at any time. ©2018 Milgard Mfg

SLIDING DOOR SERIES 2630 XOO Configuration shown

OOX Configuration also available







XOO 1" Fin Setback with Stucco Key

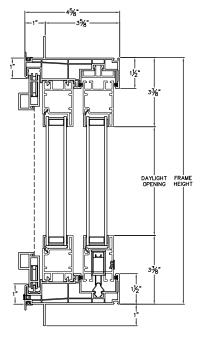
CAD File Scale View File Name NTS Horizontal & Vertical TRINSIC_2630_SGD_XOO_1in FIN SET BACK_STUCCO KEY	Units Inch	Revision 04/2018	
---	----------------------	-------------------------	--

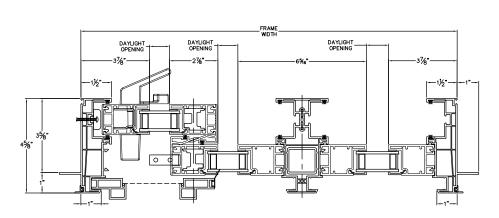
More Technical Documents can be found at milgard.com/professionals

Due to continual research and development, details may be changed at any time. ©2018 Milgard Mf

SLIDING DOOR SERIES 2630 XOO Configuration shown

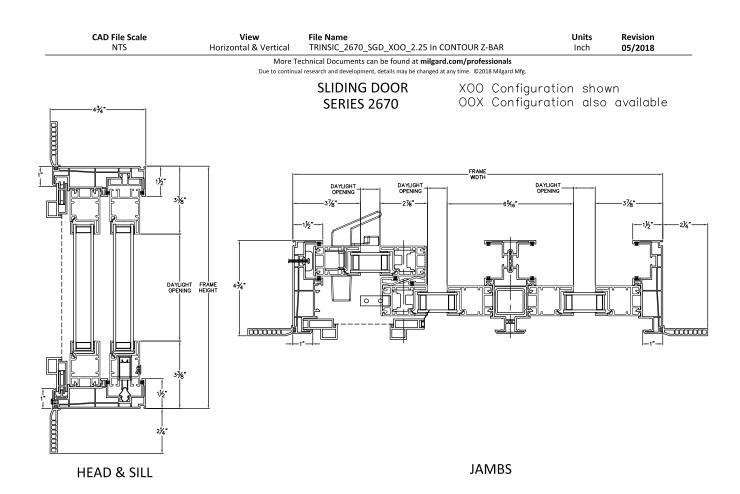
OOX Configuration also available







XOO 2-1/4" Contour Z-Bar





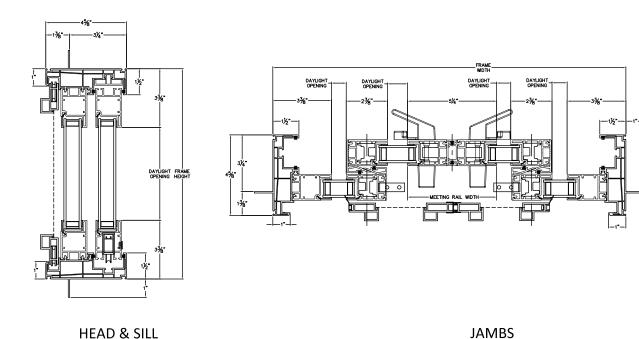
OXXO 1-3/8" Fin Setback

CAD File Scale	View	File Name	Units	Revision
NTS	Horizontal & Vertical	TRINSIC_2610_SGD_OXXO_1.375in FIN SET BACK	Inch	07/2018

More Technical Documents can be found at milgard.com/professionals

Due to continual research and development, details may be changed at any time. ©2018 Milgard Mfg.

SLIDING DOOR SERIES 2610





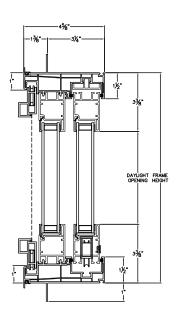
OXXO 1-3/8" Fin Setback with Stucco Key

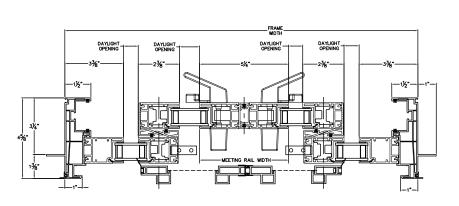
CAD File Scale	View	File Name	Units	Revision
NTS	Horizontal & Vertical	TRINSIC_2610_SGD_OXXO_1.375in FIN SET BACK_STUCCO KEY	Inch	07/2018

More Technical Documents can be found at milgard.com/professionals

Due to continual research and development, details may be changed at any time. ©2018 Milgard Mfg.

SLIDING DOOR SERIES 2610





HEAD & SILL JAMBS



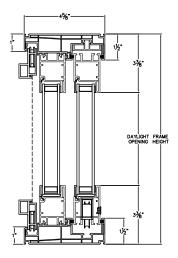
OXXO Block Frame

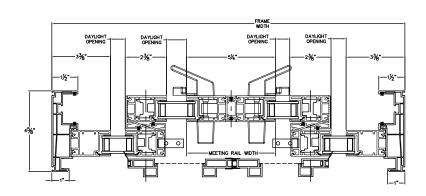
CAD File Scale	View	File Name	Units	Revision
NTS	Horizontal & Vertical	TRINSIC_2610_SGD_OXXO_BLOCK FRAME	Inch	07/2018

More Technical Documents can be found at milgard.com/professionals

Due to continual research and development, details may be changed at any time. ©2018 Milgard Mfg.

SLIDING DOOR SERIES 2610





HEAD & SILL JAMBS



OXXO 1" Fin Setback

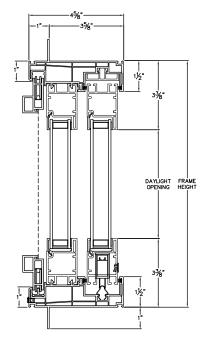
CAD File Scale	View	File Name	Units	Revision
NTS	Horizontal & Vertical	Trinsic_2630_SGD_XOO_1in FIN SET BACK	Inch	04/2018

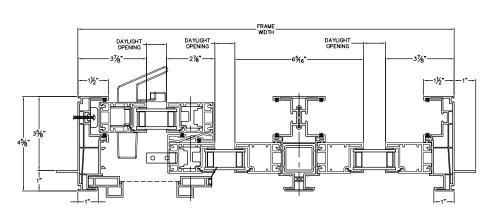
More Technical Documents can be found at milgard.com/professionals

Due to continual research and development, details may be changed at any time. $\,$ ©2018 Milgard Mfg

SLIDING DOOR SERIES 2630 XOO Configuration shown

OOX Configuration also available







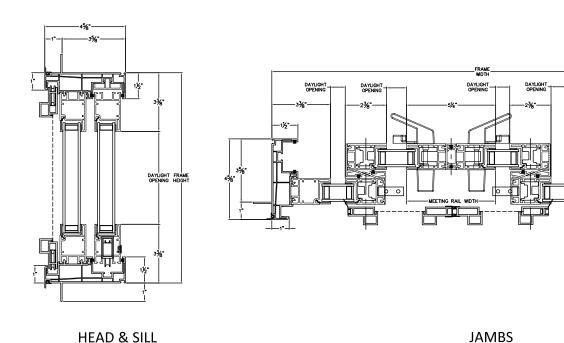
OXXO 1" Fin Setback with Stucco Key

CAD File Scale	View	File Name	Units	Revision
NTS	Horizontal & Vertical	TRINSIC_2630_SGD_OXXO_1in FIN SET BACK_STUCCO KEY	Inch	07/2018

More Technical Documents can be found at milgard.com/professionals

Due to continual research and development, details may be changed at any time. ©2018 Milgard Mfg.

SLIDING DOOR SERIES 2630





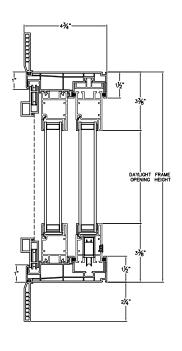
OXXO 2-1/4" Contour Z-Bar

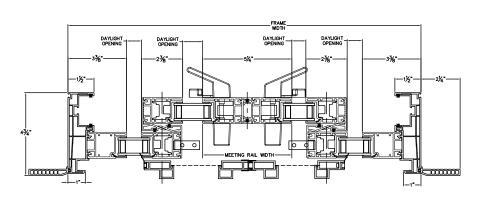
CAD File Scale	View	File Name	Units	Revision
NTS	Horizontal & Vertical	TRINSIC_2670_SGD_OXXO_2.25 In CONTOUR Z-BAR	Inch	07/2018

More Technical Documents can be found at milgard.com/professionals

Due to continual research and development, details may be changed at any time. ©2018 Milgard Mfg.

SLIDING DOOR SERIES 2670





HEAD & SILL JAMBS